# 24" DEEP SIDE MOUNT **UNDERCOUNTER REFRIGERATOR** SIDE MOUNTED CONDENSING UNIT



ETR2-24

# **ET Series**





- · Side mounted, self-contained and fully detachable Blizzard R290 condensing unit uses environmentally friendly, EPA-compliant R290 refrigerant with zero (0) Ozone Depletion Potential (ODP) and three (3) Global Warming Potential (GWP). Blizzard R290 is easily replaceable and requires no on-site brazing.
- · Electronically commutated (ECM) fan motors achieve rapid cooling with less energy consumption.
- · Full-length air duct ensures optimal cold air circulation.
- · Time-initiated and temperature-terminated auto defrost cycle for seamless operation.
- · Large capacity, corrosion-resistant condenser and evaporator coils.
- Self-maintaining, energy-efficient condensate drain pan requires no external drains or electric heaters.
- · High performance, auto-reverse condenser fan motor supports compressor ventilation and condenser coil cleaning.
- · Pressure relief devices allow rapid cabinet re-entry.
- · Pre-wired and ready to plug, 115V/60Hz/1Ph, NEMA 5-15P

#### **Cabinet Construction**

- · Heavy duty stainless steel interior / exterior with rounded corners for a hazard-free workspace.
- · Open spaced interior with no walls between compartments.
- · 16 gauge, high quality stainless steel worktop.
- · Galvanized steel bottom and rear.
- $\cdot$  2.5" thick high density polyurethane insulation.
- · Four 5" swivel casters with locks on front set.



· Energy efficient silicone coated and shatter-proof LED lighting provides bright, high color illumination with low heat output.

#### Doors

- · Heavy duty stainless steel interior / exterior.
- · 2.5" thick high density polyurethane insulation.
- · Frame heaters prevent exterior moisture build up.
- · Self-closing with adjustable torsion system for a positive seal.
- · Snap-in magnetic door gasket make cleaning and replacement an easy process.
- · High strength, recessed door handles.
- Pre-installed door locks keep your items safe from theft.

#### Shelving

- · Two epoxy coated, steel wire shelves per section.
- · Height adjustable stainless steel clips.

### Temperature Control

- · Multi-function digital controller with easy to read LED display.
- · Factory preset temperature, 35°F. Temperature setting range from 33°F to 54°F.
- · Audible overheat protection alarm for compressor and condenser coil.

- · 4" high stainless steel backsplash for worktop application.
- · Additional shelving.
- · 3" swivel casters with locks.
- $\cdot$  3.5" 6" height-adjustable and interchangeable legs.
- · NSF Certified Stainless Steel Double Overshelf.





















Туре	Doors	Capacity Cu. Ft.	Shelves	Refrigerant	НР	Power V-Hz-Ph	Amps	Crated Weight	Exterior Dimensions		
									L	D	H*
REF	2	9	4	R-290	1/4+	115-60-1	3.5	223 lbs	47.5"	23.625"	29.25"

# 24" DEEP SIDE MOUNT UNDERCOUNTER REFRIGERATOR SIDE MOUNTED CONDENSING UNIT



# ETR2-24

# **ET Series**

### **DIMENSIONAL DATA**

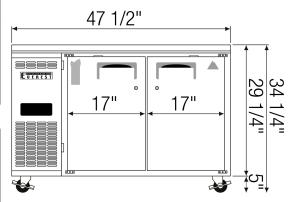
	L	47.5 in.
External Dims.	D	23.625 in.
	H*	29.25 in.
Crated Weight	223 lbs.	
Doors/Drawers/	2	
Max Weight Sup	-	

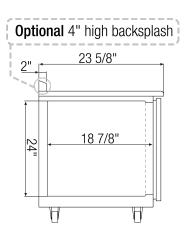
### **STORAGE DATA**

Net Capacity Cu. Ft.	<b>^</b>	9
Shelves		4
Barrels		-
20 oz. Bottles		-
12 oz. Bottles		-
12 oz. Cans		-
8" Mugs		-
# of Pans (Top)		-
# of Pans (Drawer)		-
Dividers		-
Trays		-

### **ELECTRICAL DATA**

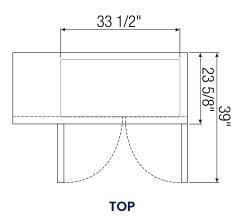
Voltage	115-60-1
Full Load Amperage	3.5A
Feed Wires w/ Ground	3
Cord Length	9ft
NEMA Plug Type	(¹) NEMA 5-15P





SIDE

### **FRONT**



### **REFRIGERATION DATA**

Compressor	Side
Refrigerant	R-290
Compressor HP	1/4+
BTU/HR <sup>†</sup>	1557

## KFV

KLI							
D L H FD SD GD	Solid Door		R REF F FRZ DUAL DR	Freezer Freezer REF/FRZ	Refrigerator Refrigerator Freezer Freezer REF/FRZ Combo Drawer		
794		Elevation	Right	Plan	3D	Back	

### **ACCESSORIES & OPTIONS**

- Additional Shelving
- AJL03-00
- BKSPL02-00
- CASA3-01
- OS26-00

- Contact Everest Refrigeration for more information.
- Interchangeable Leg for Caster (Optional)

**PLAN VIEW** 

- 4" High (47-1/2" Long) Stainless Steel Backsplash
- 3" Overall Height Caster Assembly (2) Front (2) Rear
- Double overshelf (45" L x 13.5" D x 46" H). Adds 31" of height to unit.