# DOOR & DRAWER COMBO UPRIGHT REACH-INS TOP MOUNT CONDENSING UNIT



### ESWQ2D2





### **ES Series**

### **Refrigeration System**

- · Top mounted, self-contained and fully detachable Blizzard R290 condensing unit uses environmentally friendly, EPA-compliant R290 refrigerant with zero (0) Ozone Depletion Potential (ODP) and three (3) Global Warming Potential (GWP). Blizzard R290 is easily replaceable and requires no on-site brazing.
- · Electronically commutated (ECM) fan motors achieve rapid cooling with less energy consumption.
- · Full-length air duct and airflow guard ensure optimal cold air circulation.
- · Time-initiated and temperature-terminated auto defrost cycle for seamless operation.
- · Large capacity, corrosion-resistant condenser and evaporator coils.
- · Self-maintaining, energy-efficient condensate drain pan requires no external drains or electric heaters.
- · High performance, auto-reverse condenser fan motor supports compressor ventilation and condenser coil cleaning.
- · Pressure relief devices allow rapid cabinet re-entry.
- · Pre-wired and ready to plug, 115V/60Hz/1Ph, NEMA 5-15P.

### **Cabinet Construction**

- $\cdot \mbox{Heavy duty stainless steel interior / exterior with rounded corners for a hazard-free workspace.}$
- · Insulated interior wall between refrigerator and freezer compartments.
- · Galvanized steel top, bottom and rear.
- · 2.5" thick high density polyurethane insulation.
- · Four 5" swivel casters with locks on front set.

### Lighting

· Energy efficient silicone coated and shatter-proof LED lighting provides bright, high color illumination with low heat output.

#### Doore

- · Heavy duty stainless steel interior / exterior.
- · 2.5" thick high density polyurethane insulation.
- · Frame heaters prevent exterior moisture build up.
- $\cdot$  Self-closing with adjustable torsion system for a positive seal.
- · Thick gauge, stainless steel drawer frames with low-friction ball bearings.
- $\cdot$  Snap-in magnetic door and drawer gaskets make cleaning and replacement an easy process.
- · High strength, recessed door handles.
- · Pre-installed door locks keep your items safe from theft (does not apply to drawers).

### Shelving

- · Epoxy coated, steel wire shelves (see table for quantity).
- · Height adjustable stainless steel clips.

### **Temperature Control**

- · Multi-function digital controller with easy to read LED display.
- · Factory preset temperature, 35°F for refrigerators and -4°F for freezers. Temperature setting range from 33°F to 54°F for refrigerators and -10°F to 54°F for freezers.
- · Audible overheat protection alarm for compressor and condenser coil.

### **Options**

- · Additional shelving.
- $\cdot$  3" swivel casters with locks.
- $\cdot$  3.5" 6" height-adjustable and interchangeable legs.



Туре	Doors	Capacity Cu. Ft.	Shelves	Refrigerant	НР	Power V-Hz-Ph	Amps	Crated	Exterior Dimensions		
								Weight	L	D	H*
DUAL	1(FD) 1(H) 2 (DR)	39(R) 13(F)	4	R-290	1/4+ (R) 1/3 (F)	115-60-1	5.5	556 lbs	59"	31.625"	74.25"

# DOOR & DRAWER COMBO UPRIGHT REACH-INS TOP MOUNT CONDENSING UNIT



## ESWQ2D2

## **ES Series**

### **DIMENSIONAL DATA**

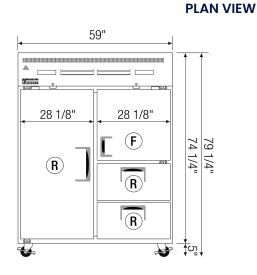
	L	59 in.		
External Dims.	D	31.625 in.		
	H*	74.25 in.		
Crated Weight	556 lbs.			
Doors/Drawers/	1(FD) 1(H) 2(DR)			
	Max Weight Support			

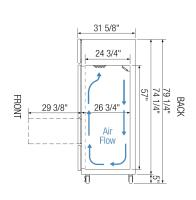
### **STORAGE DATA**

Net Capacity Cu. Ft. 🟲	39(R) 13(F)
Shelves	4
Barrels	-
20 oz. Bottles	-
12 oz. Bottles	-
12 oz. Cans	-
8" Mugs	-
# of Pans (Top)	-
# of Pans (Drawer)	-
Dividers	-
Trays	-

### **ELECTRICAL DATA**

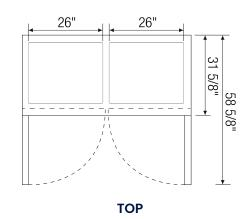
Voltage	115-60-1
Full Load Amperage	5.5A
Feed Wires w/ Ground	3
Cord Length	9ft
NEMA Plug Type	(i) NEMA 5-15P





FRONT

SIDE



### **REFRIGERATION DATA**

Compressor	Тор
Refrigerant	R-290
Compressor HP	1/4+ (R) 1/3 (F)
BTU/HR <sup>†</sup>	1926(R) 2311(F)

### **KEY**

L L H FD F		l alf Door Il Door olid Door	R REF F FRZ DUAL DR	Refrige Refrige Freezer Freezer REF/FRZ Drawer	,	
		Elevation Right		Plan	3D	Back
KC	D					

### **ACCESSORIES & OPTIONS**

- Additional Shelving
- AJL03-00
- CASA3-01
- Contact Everest Refrigeration for more information.
- Interchangeable Leg for Caster (Optional)
- 3" Overall Height Caster Assembly (2) Front (2) Rear