DOOR & DRAWER COMBO UPRIGHT REACH-INS TOP MOUNT CONDENSING UNIT



ESR1D2





ES Series

Refrigeration System

- · Top mounted, self-contained and fully detachable Blizzard R290 condensing unit uses environmentally friendly, EPA-compliant R290 refrigerant with zero (0) Ozone Depletion Potential (ODP) and three (3) Global Warming Potential (GWP). Blizzard R290 is easily replaceable and requires no on-site brazing.
- · Electronically commutated (ECM) fan motors achieve rapid cooling with less energy consumption.
- · Full-length air duct and airflow guard ensure optimal cold air circulation.
- · Time-initiated and temperature-terminated auto defrost cycle for seamless operation.
- · Large capacity, corrosion-resistant condenser and evaporator coils.
- · Self-maintaining, energy-efficient condensate drain pan requires no external drains or electric heaters.
- · High performance, auto-reverse condenser fan motor supports compressor ventilation and condenser coil cleaning.
- · Pressure relief devices allow rapid cabinet re-entry.
- · Pre-wired and ready to plug, 115V/60Hz/1Ph, NEMA 5-15P.

Cabinet Construction

- · Heavy duty stainless steel interior / exterior with rounded corners for a hazard-free workspace.
- · Open spaced interior with no walls between compartments.
- · Galvanized steel top, bottom and rear.
- · 2.5" thick high density polyurethane insulation.
- · Four 5" swivel casters with locks on front set. Leg stabilizers standard.

Lighting

· Energy efficient silicone coated and shatter-proof LED lighting provides bright, high color illumination with low heat output.

- · Heavy duty stainless steel interior / exterior.
- · 2.5" thick high density polyurethane insulation.
- · Frame heaters prevent exterior moisture build up.
- · Self-closing with adjustable torsion system for a positive seal.
- · Thick gauge, stainless steel drawer frames with low-friction ball bearings.
- · Snap-in magnetic door and drawer gaskets make cleaning and replacement an easy
- · High strength, recessed door handles.
- · Pre-installed door locks keep your items safe from theft (does not apply to drawers).

- · Epoxy coated, steel wire shelves (see table for quantity).
- · Height adjustable stainless steel clips.

Temperature Control

- · Multi-function digital controller with easy to read LED display.
- · Factory preset temperature 35°F. Temperature setting range from 33°F to 54°F.
- · Audible overheat protection alarm for compressor and condenser coil.

Options

- · Additional shelving.
- · 3" swivel casters with locks.
- · 3.5" 6" height-adjustable and interchangeable legs.





















Туре	Doors	Capacity Cu. Ft.	Shelves	Refrigerant	НР	Power V-Hz-Ph	Amps	Crated Weight	Exterior Dimensions		
									L	D	H*
REF	1(H) 2(DR)	23	2	R-290	1/4+	115-60-1	3.3	340 lbs	29.25"	31.625"	74.25"

DOOR & DRAWER COMBO UPRIGHT REACH-INS TOP MOUNT CONDENSING UNIT



ESR1D2

ES Series

DIMENSIONAL DATA

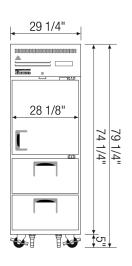
	L	29.25 in.	
External Dims.	D	31.625 in.	
	H*	74.25 in.	
Crated Weight	340 lbs.		
Doors/Drawers/	1(H) 2(DR)		
Max Weight Sup	port	-	

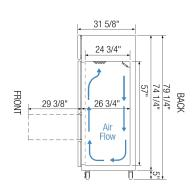
STORAGE DATA

Net Capacity Cu. Ft. 🟲	23
Shelves	2
Barrels	-
20 oz. Bottles	-
12 oz. Bottles	-
12 oz. Cans	-
8" Mugs	-
# of Pans (Top)	-
# of Pans (Drawer)	-
Dividers	-
Trays	-

ELECTRICAL DATA

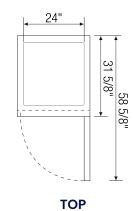
Voltage	115-60-1
Full Load Amperage	3.3A
Feed Wires w/ Ground	3
Cord Length	9ft
NEMA Plug Type	(¹1) NEMA 5-15P





FRONT

SIDE



REFRIGERATION DATA

Compressor	Тор
Refrigerant	R-290
Compressor HP	1/4+
BTU/HR [†]	1926

KEY

D Door L Lid H Half Door FD Full Door SD Solid Door GD Glass Door		R REF F FRZ DUAL DR	Refrigerator Refrigerator Freezer Freezer REF/FRZ Combo Drawer				
		Elevation	Right	Plan	3D	Back	
KC	A						

ACCESSORIES & OPTIONS

- Additional Shelving
- AJL03-00
- CASA3-01
- Contact Everest Refrigeration for more information.
- Interchangeable Leg for Caster (Optional)

PLAN VIEW

- 3" Overall Height Caster Assembly - (2) Front (2) Rear