## UPRIGHT REACH-IN PASS-THRU REFRIGERATOR SOLID FRONT/SOLID REAR

TOP MOUNTED CONDENSING UNIT



### ESPT-1S-1S





### **ES Series**

#### Refrigeration System

- · Top mounted, self-contained and fully detachable Blizzard R290 condensing unit uses environmentally friendly, EPA-compliant R290 refrigerant with zero (0) Ozone Depletion Potential (ODP) and three (3) Global Warming Potential (GWP). Blizzard R290 is easily replaceable and requires no on-site brazing.
- · Electronically commutated (ECM) fan motors achieve rapid cooling with less energy consumption.
- · Full-length air duct and airflow guard ensure optimal cold air circulation.
- · Time-initiated and temperature-terminated auto defrost cycle for seamless operation.
- · Large capacity, corrosion-resistant condenser and evaporator coils.
- · Self-maintaining, energy-efficient condensate drain pan requires no external drains or electric heaters.
- · High performance, auto-reverse condenser fan motor supports compressor ventilation and condenser coil cleaning.
- · Pressure relief devices allow rapid cabinet re-entry.
- · Pre-wired and ready to plug, 115V/60Hz/1Ph, NEMA 5-15P.

### **Cabinet Construction**

- · Pass-through design allows seamless access from both front and back entry points.
- · Open spaced interior with no walls between compartments.
- · Heavy duty stainless steel interior / exterior with rounded corners for a hazard-free
- · Galvanized steel top and bottom.
- $\cdot$  2.5" thick high density polyurethane insulation.
- · Four 5" swivel casters with locks on front set. Leg stabilizers standard.

· Energy efficient silicone coated and shatter-proof LED lighting provides bright, high color illumination with low heat output.

- · Front and rear doors with heavy duty stainless steel interior / exterior.
- · 2.5" thick high density polyurethane insulation.
- · Frame heaters prevent exterior moisture build up.
- · Self-closing with adjustable torsion system for a positive seal.
- · Snap-in magnetic door gasket make cleaning and replacement an easy process.
- · High strength, recessed door handles.
- · Pre-installed door locks keep your items safe from theft.
- · Field reversible.

#### Shelving

- · Three epoxy coated, steel wire shelves per section.
- · Height adjustable stainless steel clips.

### **Temperature Control**

- · Multi-function digital controller with easy to read LED display.
- · Factory preset temperature, 35°F. Temperature setting range from 33°F to 54°F.
- · Audible overheat protection alarm for compressor and condenser coil.

### **Options**

- · Additional shelving.
- · 3" swivel casters with locks.
- · 3.5" 6" height-adjustable and interchangeable legs.
- · Left hinged door.



















| Туре | Doors | Capacity<br>Cu. Ft. | Shelves | Refrigerant | НР   | Power<br>V-Hz-Ph | Amps | Crated<br>Weight | Exterior Dimensions |        |        |
|------|-------|---------------------|---------|-------------|------|------------------|------|------------------|---------------------|--------|--------|
|      |       |                     |         |             |      |                  |      |                  | L                   | D      | H*     |
| REF  | 2     | 23                  | 3       | R-290       | 1/4+ | 115-60-1         | 4    | 324 lbs          | 29.25"              | 33.71" | 74.25" |

# **UPRIGHT REACH-IN PASS-THRU REFRIGERATOR** SOLID FRONT/SOLID REAR TOP MOUNTED CONDENSING UNIT



## ESPT-1S-1S

## **ES Series**

### **DIMENSIONAL DATA**


|                | L        | 29.25 in. |  |
|----------------|----------|-----------|--|
| External Dims. | D        | 33.71 in. |  |
|                | H*       | 74.25 in. |  |
| Crated Weight  | 324 lbs. |           |  |
| Doors/Drawers/ | 2        |           |  |
| Max Weight Sup | -        |           |  |

### **STORAGE DATA**

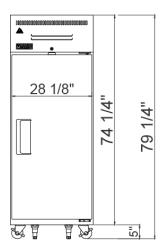
| Net Capacity Cu. Ft. 🟲 | 23 |
|------------------------|----|
| Shelves                | 3  |
| Barrels                | -  |
| 20 oz. Bottles         | -  |
| 12 oz. Bottles         | -  |
| 12 oz. Cans            | -  |
| 8" Mugs                | -  |
| # of Pans (Top)        | -  |
| # of Pans (Drawer)     | -  |
| Dividers               | -  |
| Trays                  | -  |

### **ELECTRICAL DATA**

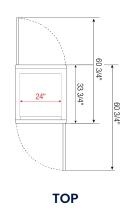
| Voltage              | 115-60-1       |
|----------------------|----------------|
| Full Load Amperage   | 4A             |
| Feed Wires w/ Ground | 3              |
| Cord Length          | 9ft            |
| NEMA Plug Type       | (i) NEMA 5-15P |



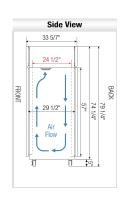
### **PLAN VIEW**



**FRONT** 



**REAR** 



SIDE

### **REFRIGERATION DATA**

| Compressor          | Тор   |
|---------------------|-------|
| Refrigerant         | R-290 |
| Compressor HP       | 1/4+  |
| BTU/HR <sup>†</sup> | 1926  |

### **KEY**

| D Door<br>L Lid<br>H Half Door<br>FD Full Door<br>SD Solid Door<br>GD Glass Door |  | R<br>REF<br>F<br>FRZ<br>DUAL<br>DR | Refrigerator<br>Refrigerator<br>Freezer<br>Freezer<br>REF/FRZ Combo<br>Drawer |      |    |      |  |
|--|--|------------------------------------|---|------|----|------|--|
|  |  | Elevation                          | Right   | Plan | 3D | Back |  |
| KC   |  |                                    |   |      |    |      |  |

### **ACCESSORIES & OPTIONS**

- Additional Shelving
- AJL03-00
- CASA3-01
- Contact Everest Refrigeration for more information.
- Interchangeable Leg for Caster (Optional)
- 3" Overall Height Caster Assembly (2) Front (2) Rear