### COUNTERTOP REFRIGERATED DISPLAY CASE SELF-CONTAINED CONDENSING UNIT



### ESC59L



### **ESC Series**

#### **Refrigeration System**

- · Left mounted self-contained condensing unit uses environmentally friendly, EPAcompliant R290 refrigerant with zero (0) Ozone Depletion Potential (ODP) and three (3) Global Warming Potential (GWP).
- · Rear condenser airflow intake and side louver exhaust promote efficient ventilation.
- ·Top to bottom evaporator tubes provide balanced cooling. Triple-looped and nickel plated copper tubing. Bottom coil is located under the interior flooring.
- · Corrosion-resistant condenser coil.
- · Electronically commuted (ECM) condenser fan motor achieve rapid cooling with less energy consumption.
- · Removable and washable condenser coil air filter.
- · Exterior on/off power switch.
- · Pre-wired and ready to plug, 115V/60Hz/1Ph, NEMA 5-15P.

#### **Cabinet Construction**

- · Wide single piece, curved glass display window.
- · Open spaced interior with no walls between compartments.
- · Heavy duty, ABS plastic exterior casing.
- · Black coated steel housing for condensing unit.
- · Stainless steel floor interior has rounded corners and two drain holes for ease of cleaning.
- · High density, foamed-in-place insulation.

#### Doors

· 6 3/4" high removable sliding glass doors for storage accessibility and ease of cleaning.

· Durable plastic trays have two mounting styles which offer medium to low temperature coverage.

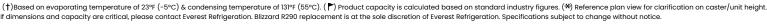
### **Temperature Control**

- · Factory preset temperature of 38°F at an ambient temperature of 80°F. (no controls equipped)
- · NSF certified thermometer.





Туре	Doors	Capacity Cu. Ft.	Compressor Mount	Shelves	Refrigerant	НР	Power V-Hz-Ph	Amps	Crated Weight	<b>Exterior Dimensions</b>		
										L	D	H*
REF	2	2	-	-	R-290	1/8	115-60-1	1.5	112 lbs	59"	14"	11.125"



# COUNTERTOP REFRIGERATED DISPLAY CASE SELF-CONTAINED CONDENSING UNIT



### ESC59L

## **ESC** Series

### **DIMENSIONAL DATA**

	L	59 in.		
External Dims.	D	14 in.		
	H*	11.125 in.		
Crated Weight		112 lbs.		
Doors/Drawers/I	Lids	2		
Max Weight Sup	port	-		

#### **STORAGE DATA**

Net Capacity Cu. Ft. 🟲	2
Shelves	-
Barrels	-
20 oz. Bottles	-
12 oz. Bottles	-
12 oz. Cans	-
8" Mugs	-
# of Pans (Top)	-
# of Pans (Drawer)	-
Dividers	-
Trays	4

### **ELECTRICAL DATA**

Voltage	115-60-1
Full Load Amperage	1.5A
Feed Wires w/ Ground	3
Cord Length	9ft
NEMA Plug Type	(¹) NEMA 5-15P

### **REFRIGERATION DATA**

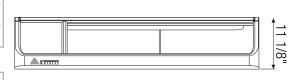
Compressor	Left		
Refrigerant	R-290		
Compressor HP	1/8		
BTU/HR <sup>†</sup>	1211		

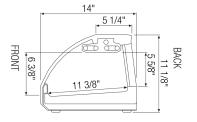
### **KEY**

D Door L Lid H Half Door FD Full Door SD Solid Door GD Glass Door		d alf Door all Door blid Door	R REF F FRZ DUAL DR	Refrige Refrige Freezer Freezer REF/FRZ Drawer	. Combo	)
		Elevation	Right	Plan	3D	Back

KCL	Elevation	Right	Plan	3D	Back

### **PLAN VIEW**





SIDE

FRONT

59"

4

ТОР

### **ACCESSORIES & OPTIONS**