## DRAWERED PIZZA PREP. TABLE SIDE MOUNTED CONDENSING UNIT



## EPPR3-D2





#### **Refrigeration System**

- · Side mounted, self-contained and fully detachable Blizzard R290 condensing unit uses environmentally friendly, EPA-compliant R290 refrigerant with zero (0) Ozone Depletion Potential (ODP) and three (3) Global Warming Potential (GWP). Blizzard R290 is easily replaceable and requires no on-site brazing.
- · Electronically commutated (ECM) fan motors achieve rapid cooling with less energy consumption.
- · Full-length air duct ensures optimal cold air circulation.
- · Time-initiated and temperature-terminated auto defrost cycle for seamless operation.
- · Large capacity, corrosion-resistant condenser and evaporator coils.
- Self-maintaining, energy-efficient condensate drain pan requires no external drains or electric heaters.
- · High performance, auto-reverse condenser fan motor supports compressor ventilation and condenser coil cleaning.
- · Pressure relief devices allow rapid cabinet re-entry.
- · Pre-wired and ready to plug, 115V/60Hz/1Ph, NEMA 5-15P.

#### **Cabinet Construction**

- · Heavy duty stainless steel interior / exterior with rounded corners for a hazard-free workspace.
- · Open spaced interior with no walls between cabinet compartments.
- · Vented stainless steel panel between top pan area and cabinet catches food debris.
- · 16 gauge, high quality stainless steel worktop, lid and hood.
- · Galvanized steel bottom and rear.
- · 2.5" thick high density polyurethane insulation.
- $\cdot$  Six 5" swivel casters with locks on front set. Leg stabilizers standard.



- · Heavy-duty stainless steel interior / exterior.
- · 2.5" thick high-density polyurethane insulation.
- · Snap-in magnetic gaskets for ease of cleaning.
- · High strength, recessed handles
- · Thick gauge, stainless steel drawer frames with low-friction ball bearings.
- · Drawer pans not included. See table for drawer pan capacity.

#### **Preparation Area**

- · NSF certified polycarbonate 6" deep pans (see table for size and quantity).
- $\cdot 1/2''$  thick, foam insulated lid keeps top pan area cold and prevents moisture build-up.
- · 19 1/4" deep cutting board is removable for ease of cleaning.

### Shelving

- · Epoxy coated, steel wire shelves for applicable models (see table for quantity).
- · Height adjustable stainless steel clips.

## **Temperature Control**

- · Multi-function digital controller with easy to read LED display.
- · Factory preset temperature, 35°F. Temperature setting range from 33°F to 54°F.
- · Audible overheat protection alarm for compressor and condenser coil.

#### **Options**

- · NSF certified stainless steel double overshelf.
- · Additional shelving.
- · 3" swivel casters with locks.
- · 3.5" 6" height-adjustable and interchangeable legs.



















## DRAWERED PIZZA PREP. TABLE SIDE MOUNTED CONDENSING UNIT



## EPPR3-D2

## **EPP Series**

## **DIMENSIONAL DATA**

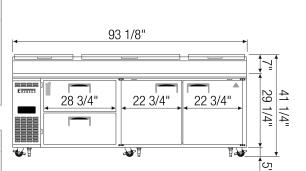
|                    | L  | 93.125 in. |  |
|--------------------|----|------------|--|
| External Dims.     | D  | 36.5 in.   |  |
|                    | H* | 36.25 in.  |  |
| Crated Weight      |    | 665 lbs.   |  |
| Doors/Drawers/Lids |    | 2(D) 2(DR) |  |
| Max Weight Sup     | -  |            |  |

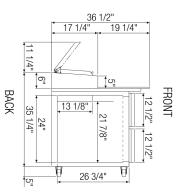
## **STORAGE DATA**

| Net Capacity Cu. Ft. 🟲 | 30     |
|------------------------|--------|
| Shelves                | 4      |
| Barrels                | -      |
| 20 oz. Bottles         | -      |
| 12 oz. Bottles         | -      |
| 12 oz. Cans            | -      |
| 8" Mugs                | -      |
| # of Pans (Top)        | 1/3x12 |
| # of Pans (Drawer)     | lx4*   |
| Dividers               | -      |
| Trays                  | -      |

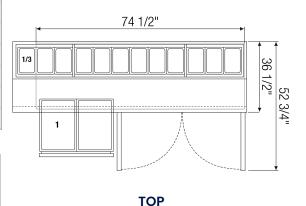
## **ELECTRICAL DATA**

| NEMA Plug Type       | (i) NEMA 5-15P |
|----------------------|----------------|
| Cord Length          | 9ft            |
| Feed Wires w/ Ground | 3              |
| Full Load Amperage   | 2.5A           |
| Voltage              | 115-60-1       |

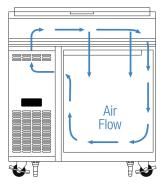




## **FRONT**



# SIDE



**AIRFLOW** 

## **REFRIGERATION DATA**

| Compressor          | Side  |
|---------------------|-------|
| Refrigerant         | R-290 |
| Compressor HP       | 1/3   |
| BTU/HR <sup>†</sup> | N/A   |

## **KEY**

| D<br>L<br>H<br>FD<br>SD<br>GD | Door<br>Lid<br>Half Door<br>Full Door<br>Solid Door<br>Glass Door |           | R<br>REF<br>F<br>FRZ<br>DUAL<br>DR | Refrigerator<br>Refrigerator<br>Freezer<br>Freezer<br>REF/FRZ Combo<br>Drawer |    | )    |
|-------------------------------|---|-----------|------------------------------------|---|----|------|
|                               |   | Elevation | Right                              | Plan  | 3D | Back |
| KC                            |   |           |                                    |   |    |      |

## **ACCESSORIES & OPTIONS**

- Additional Shelving
- AJL03-00
- CASA3-02
- OS29-00
- Contact Everest Refrigeration for more information.
- Interchangeable Leg for Caster (Optional)

**PLAN VIEW** 

- 3" Overall Height Caster Assembly (3) Front (3) Rear
- Double overshelf (90" L x 13.5" D x 46" H). Adds 31" of height to unit.

<sup>\*</sup> Drawer pans not included