OPEN TOP PREP. TABLE BACK MOUNTED CONDENSING UNIT



EOTPW2





Refrigeration System

- · Back mounted, self-contained and fully detachable Blizzard R290 condensing unit uses environmentally friendly, EPA-compliant R290 refrigerant with zero (0) Ozone Depletion Potential (ODP) and three (3) Global Warming Potential (GWP). Blizzard R290 is easily replaceable and requires no on-site brazing.
- · Front air breathing for flexibility in installation.
- · Electronically commutated (ECM) fan motors achieve rapid cooling with less energy consumption.
- · Full-length air duct ensures optimal cold air circulation.
- · Time-initiated and temperature-terminated auto defrost cycle for seamless operation.
- · Large capacity, corrosion-resistant condenser and evaporator coils.
- · Self-maintaining, energy-efficient condensate drain pan requires no external drains or electric heaters.
- · High performance, auto-reverse condenser fan motor supports compressor ventilation and condenser coil cleaning.
- · Pressure relief devices allow rapid cabinet re-entry.
- · Pre-wired and ready to plug, 115V/60Hz/1Ph, NEMA 5-15P.

Cabinet Construction

- · Heavy duty stainless steel interior / exterior with rounded corners for a hazard-free workspace.
- · Open spaced interior with no walls between cabinet compartments.
- · Vented stainless steel panel between top pan area and cabinet catches food debris.
- · 16 gauge, high quality stainless steel worktop and top lids.
- · Galvanized steel bottom.
- 2.5" thick high density polyurethane insulation.
- Four 5" swivel casters with locks on front set.

- · Heavy duty stainless steel interior / exterior.
- · 2.5" thick high density polyurethane insulation.
- · Frame heaters prevent exterior moisture build up.
- · Self-closing with adjustable torsion system for a positive seal.
- · Snap-in magnetic door gasket make cleaning and replacement an easy process.
- · High strength, recessed door handles.

Preparation Area

- · Mega-top fits three rows of NSF certified polycarbonate 6" deep pans with lids (see table for size and quantity).
- · Removable $1/2^{\circ}$ thick, foam insulated lid keeps top pan area cold and prevents moisture build-up.

Shelving

- · One epoxy coated, steel wire shelf per section.
- · Height adjustable stainless steel clips.

Temperature Control

- · Multi-function digital controller with easy to read LED display.
- · Factory preset temperature, 35°F. Temperature setting range from 33°F to 54°F.
- · Audible overheat protection alarm for compressor and condenser coil.

Options

- · 9 1/8" deep, removable cutting board.
- · NSF certified stainless steel double overshelf.
- · Additional shelving.
- · 3" swivel casters with locks.
- · 3.5" 6" height-adjustable and interchangeable legs.
- · Sneeze guard and tray slide

















 \triangle



Туре	Doors	Capacity Cu. Ft.	# of Pans	Shelves	Refrigerant	НР	Power V-Hz-Ph	Amps	Crated Weight	Exterior Dimensions		
										L	D	H*
REF	2	16	-	2	R-290	1/3	115-60-1	2.5	360 lbs	59.125"	31.5"	32.75"

OPEN TOP PREP. TABLE BACK MOUNTED CONDENSING UNIT



EOTPW2

EOTP Series

DIMENSIONAL DATA

	L	59.125 in.	
External Dims.	D	31.5 in.	
	H*	32.75 in.	
Crated Weight		360 lbs.	
Doors/Drawers/I	2		
Max Weight Sup	port	-	

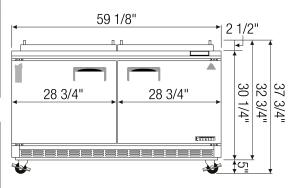
STORAGE DATA

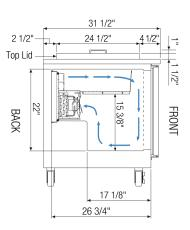
Net Capacity Cu. Ft. 🟲	16
Shelves	2
Barrels	-
20 oz. Bottles	-
12 oz. Bottles	-
12 oz. Cans	-
8" Mugs	-
# of Pans (Top)	1/6x24
# of Pans (Drawer)	-
Dividers	-
Trays	-

ELECTRICAL DATA

Voltage	115-60-1
Full Load Amperage	2.5A
Feed Wires w/ Ground	3
Cord Length	9ft
NEMA Plug Type	(i) NEMA 5-15P

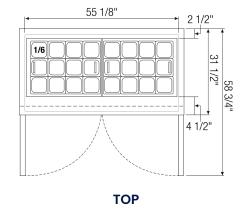
PLAN VIEW





SIDE

FRONT



REFRIGERATION DATA

Compressor	Back			
Refrigerant	R-290			
Compressor HP	1/3			
BTU/HR [†]	N/A			

FD Full Door SD Solid Door GD Glass Door		FRZ DUAL DR	Freezer Freezer REF/FRZ Drawer	Back				
D L H	Door Lid Half Door		R REF	Refrigerator Refrigerator Freezer				
KEY								

ACCESSORIES & OPTIONS

- Additional Shelving
- AJL03-00
- CASA3-01
- OS23-00
- PCT11-00
- SG60
- ___ TS60

- Contact Everest Refrigeration for more information.
- Interchangeable Leg for Caster (Optional)
- 3" Overall Height Caster Assembly (2) Front (2) Rear
- Double overshelf (59" L x 13.5" D x 48" H). Adds 31" of height to unit.
- Cutting Board, (59-1/2" x 9-1/8") For EPBWR2, EOTPW2
- Sneeze Guard 60" for EOTPW2
- Tray Slide 60" for EOTPW2