GLASS DOOR MERCHANDISER REFRIGERATOR MULTIPLE SWING DOORS



EMSGR33





EM Series

Refrigeration System

- · Bottom mounted, self-contained and fully detachable Blizzard R290 condensing unit uses environmentally friendly, EPA-compliant R290 refrigerant with zero (0) Ozone Depletion Potential (ODP) and three (3) Global Warming Potential (GWP). Blizzard R290 is easily replaceable and requires no on-site brazing.
- · Electronically commutated (ECM) fan motors achieve rapid cooling with less energy consumption.
- · Full-length air duct ensures optimal cold air distribution (except EMGR5(B).
- · Air circulation guard keeps floor vents from obstruction (except EMGR5(B).
- · Time-initiated and temperature-terminated auto defrost cycle for seamless operation.
- · Large capacity, corrosion-resistant condenser and evaporator coils.
- · Self-maintaining, energy-efficient condensate drain pan requires no external drains or electric heaters.
- · High performance, auto-reverse condenser fan motor supports compressor ventilation and condenser coil cleaning.
- · Pre-wired and ready to plug, 115V/60Hz/1Ph, NEMA 5-15P.

Cabinet Construction

- · White coated steel exterior/interior.
- · Stainless steel floor interior has rounded corners and detachable drain plug for ease of cleaning.
- · 2.5" thick high density polyurethane insulation.
- · Four height adjustable screw legs.

· Shielded LED bar lighting with on/off switch provides bright, high color illumination at lower heat output.

Doors

- · Low emissivity double glass panes reflect UV rays for efficient cooling.
- · Black PVC door frames.
- · Self-closing with adjustable torsion system for a positive seal.
- · Snap-in magnetic door gasket make cleaning and replacement an easy process.
- · High strength, die-cast door handles.

Shelving

- · Four epoxy coated, steel wire shelves with airflow guard per section.
- · Height adjustable stainless steel clips.

Temperature Control

- · Multi-function digital controller with easy to read LED display.
- · Factory preset temperature, 35°F. Temperature setting range from 33°F to 54°F.
- · Audible overheat protection alarm for compressor and condenser coil.

Options

- · Additional shelving.
- \cdot 3" swivel casters with locks.
- · 3.5" 6" height-adjustable and interchangeable legs.
- · NAMA certified, NSF compliant Health Timer Lock











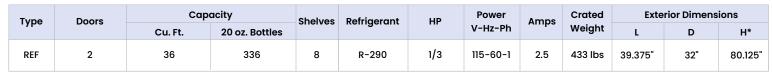












GLASS DOOR MERCHANDISER REFRIGERATOR MULTIPLE SWING DOORS



EMSGR33

EM Series

DIMENSIONAL DATA

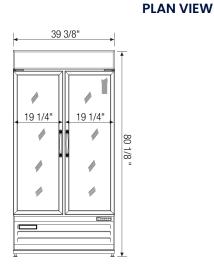
External Dims.	L	39.375 in.	
	D	32 in.	
	H*	80.125 in.	
Crated Weight		433 lbs.	
Doors/Drawers/Lids			
Doors/Drawers/	Lids	2	

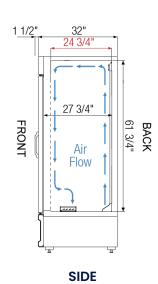
STORAGE DATA

Net Capacity Cu. Ft. 🟲	36	
Shelves	8	
Barrels	-	
20 oz. Bottles	336	
12 oz. Bottles	-	
12 oz. Cans	-	
8" Mugs	-	
# of Pans (Top)	-	
# of Pans (Drawer)	-	
Dividers	-	
Trays	-	

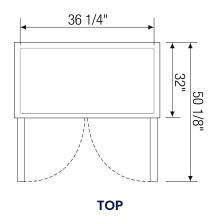
ELECTRICAL DATA

Voltage	115-60-1
Full Load Amperage	2.5A
Feed Wires w/ Ground	3
Cord Length	9ft
NEMA Plug Type	(i) NEMA 5-15P





FRONT



REFRIGERATION DATA

Compressor	Bottom
Refrigerant	R-290
Compressor HP	1/3
BTU/HR [†]	N/A

KEY

D		R REF F FRZ DUAL DR	Refrigerator Refrigerator Freezer Freezer REF/FRZ Combo Drawer		,	
		Elevation	Right	Plan	3D	Back

	Elevation	Right	Plan	3D	Back
KCL					

ACCESSORIES & OPTIONS

- Additional Shelving
- AJL03-00
- CASA3-01
- HL02-00*
- HLK01-00*

- Contact Everest Refrigeration for more information.
- Interchangeable Leg for Caster (Optional)
- 3" Overall Height Caster Assembly (2) Front (2) Rear
- Health timer lock for double door
- Health timer lock key (remote controller)