BOTTOM MOUNT REACH-IN REFRIGERATOR BOTTOM MOUNT CONDENSING UNIT



EBR1





EB Series

Refrigeration System

- · Bottom mounted, self-contained and fully detachable Blizzard R290 condensing unit uses environmentally friendly, EPA-compliant R290 refrigerant with zero (0) Ozone Depletion Potential (ODP) and three (3) Global Warming Potential (GWP). Blizzard R290 is easily replaceable and requires no on-site brazing.
- · Electronically commutated (ECM) fan motors achieve rapid cooling with less energy consumption.
- · Full-length air duct and airflow guard ensure optimal cold air circulation.
- · Air circulation guard keeps floor vents from obstruction.
- · Time-initiated and temperature-terminated auto defrost cycle for seamless operation.
- · Large capacity, corrosion-resistant condenser and evaporator coils.
- · Self-maintaining, energy-efficient condensate drain pan requires no external drains or electric heaters.
- · High performance, auto-reverse condenser fan motor supports compressor ventilation and condenser coil cleaning.
- · Pressure relief devices allow rapid cabinet re-entry.
- · Pre-wired and ready to plug, 115V/60Hz/1Ph, NEMA 5-15P.

Cabinet Construction

- · Heavy duty stainless steel interior / exterior with rounded corners for a hazard-free workspace.
- · Open spaced interior with no walls between compartments.
- · Galvanized steel top, bottom and rear.
- \cdot 2.5" thick high density polyurethane insulation.
- · Deeper cabinet interior for more storage options.
- \cdot Four 5" swivel casters with locks on front set.
- · Leg stabilizers standard.

· Energy efficient silicone coated and shatter-proof LED lighting provides bright, high color illumination with low heat output.

Doors

- · Heavy duty stainless steel interior / exterior.
- · 2.5" thick high density polyurethane insulation.
- · Frame heaters prevent exterior moisture build up.
- · Self-closing with adjustable torsion system for a positive seal.
- · Snap-in magnetic door gasket make cleaning and replacement an easy process.
- · High strength, recessed door handles.
- · Pre-installed door locks keep your items safe from theft.
- · Field reversible.

Shelving

- · Three epoxy coated, steel wire shelves per section.
- · Height adjustable stainless steel clips.

Temperature Control

- · Multi-function digital controller with easy to read LED display.
- · Factory preset temperature, 35°F. Temperature setting range from 33°F to 54°F.
- · Audible overheat protection alarm for compressor and condenser coil.

Options

- · Additional shelving.
- \cdot 3" swivel casters with locks.
- · 3.5" 6" height-adjustable and interchangeable legs.
- · Left hinged door.
- · Mounting rack assembly for standard full-size sheet pans.



















Туре	Doors	Capacity Cu. Ft.	Shelves	Refrigerant	HP	Power V-Hz-Ph	Amps	Crated Weight	Exte L	rior Dimens D	ions H*
REF	1	21	3	R-290	1/4+	115-60-1	3.7	336 lbs	27"	33.125"	77"

BOTTOM MOUNT REACH-IN REFRIGERATOR BOTTOM MOUNT CONDENSING UNIT



EBR1

EB Series

DIMENSIONAL DATA

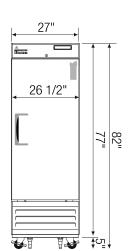
	L	27 in.	
External Dims.	D	33.125 in.	
	H*	77 in.	
Crated Weight	336 lbs.		
Doors/Drawers/	1		
Max Weight Sup	-		

STORAGE DATA

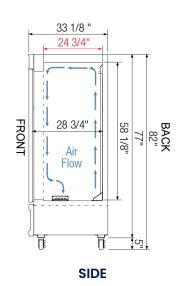
Net Capacity Cu. Ft. 🟲	21
Shelves	3
Barrels	-
20 oz. Bottles	-
12 oz. Bottles	-
12 oz. Cans	-
8" Mugs	-
# of Pans (Top)	-
# of Pans (Drawer)	-
Dividers	-
Trays	-

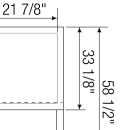
ELECTRICAL DATA

Voltage	115-60-1
Full Load Amperage	3.7A
Feed Wires w/ Ground	3
Cord Length	9ft
NEMA Plug Type	(i) NEMA 5-15P



FRONT





TOP

REFRIGERATION DATA

Compressor	Bottom
Refrigerant	R-290
Compressor HP	1/4+
BTU/HR [†]	1852

KEY

D L H FD SD GD	L Lid H Half Door FD Full Door SD Solid Door		R REF F FRZ DUAL DR	Refriger Refriger Freezer Freezer REF/FRZ Drawer	: Combo	1
		Elevation	Right	Plan	3D	Back

	Elevation	Right	Plan	3D	Back
KCL					

ACCESSORIES & OPTIONS

- Additional Shelving
- AJL03-00
- CASA3-01
- Left Hinged Door
- SMRA01-00
- Contact Everest Refrigeration for more information.
- Interchangeable Leg for Caster (Optional)

PLAN VIEW

- 3" Overall Height Caster Assembly (2) Front (2) Rear
- Contact Everest Refrigeration for more information.
- Sheet Pan Mounting Rack Assembly (Qty. 2 Bottom-Support Tray