## 24" DEEP DIRECT DRAW KEG REFRIGERATOR



### EBD3-24





### **Refrigeration System**

- · Side mounted, self-contained and fully detachable Blizzard R290 condensing unit uses environmentally friendly, EPA-compliant R290 refrigerant with zero (0) Ozone Depletion Potential (ODP) and three (3) Global Warming Potential (GWP). Blizzard R290 is easily replaceable and requires no on-site brazing.
- · Electronically commutated (ECM) fan motors achieve rapid cooling with less energy consumption.
- · Full-length air duct ensures optimal cold air circulation.
- · Time-initiated and temperature-terminated auto defrost cycle for seamless operation.
- · Large capacity, corrosion-resistant condenser and evaporator coils.
- · Self-maintaining, energy-efficient condensate drain pan requires no external drains or electric heaters.
- · High performance, auto-reverse condenser fan motor supports compressor ventilation and condenser coil cleaning.
- · Pre-wired and ready to plug, 115V/60Hz/1Ph, NEMA 5-15P.

### **Cabinet Construction**

- · Heavy duty stainless steel countertop with textured laminate, black vinyl exterior.
- · Open spaced interior with no walls between compartments.
- · Galvanized steel interior walls and high quality stainless steel floor.
- · Exterior T-shaped drain port routes excess moisture from the top tray. Drain hose not included. Floor drain required.
- ·13/4" thick high density polyurethane insulation.
- · Built-in caster thread receptacles.

### Lighting

· Energy efficient silicone coated and shatter-proof LED lighting provides bright, high color illumination with low heat output.

- · Textured laminate, black vinyl exterior with galvanized steel interior.
- · 13/4" thick high density polyurethane insulation.
- · Snap-in magnetic door gasket make cleaning and replacement an easy process.
- · High strength, recessed door handles.
- · Pre-installed door locks keep your items safe from theft.

· One single faucet and one dual faucet 3" diameter, stainless steel draft arms with matching air distributors. Fully insulated and NSF certified.

### **Temperature Control**

- Multi-function digital controller with easy to read LED display.
- · Factory preset temperature, 35°F.
- · Temperature setting range from 33°F to 54°F.
- · Audible overheat protection alarm for compressor and condenser coil.

### **Options**

- · Dual or triple faucet draft arms and matching air distributors.
- $\cdot$  3" or 5" swivel casters with locks.
- · 3.5" 6" height-adjustable and interchangeable legs.



















Туре	Doors	Capacity		Shelves	Refrigerant	НР	Power	Amps	Crated	Exterior Dimensions		
		Cu. Ft.	Barrels	Sileives	Konigerant		V-Hz-Ph	Allips	Weight	L	D	H*
REF	2	20	(3) 1/2	-	R-290	1/4+	115-60-1	3.5	299 lbs	68"	24.5"	37.25"

# 24" DEEP DIRECT DRAW KEG REFRIGERATOR



# EBD3-24

# **EBD Series**

### **DIMENSIONAL DATA**

	L	68 in.	
External Dims.	D	24.5 in.	
	H*	37.25 in.	
Crated Weight	299 lbs.		
Doors/Drawers/	2		
Max Weight Sup	port	-	

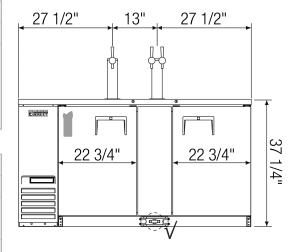
### **STORAGE DATA**

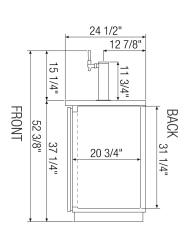
Net Capacity Cu. Ft. 🟲	20
Shelves	-
Barrels	(3) 1/2
20 oz. Bottles	-
12 oz. Bottles	-
12 oz. Cans	-
8" Mugs	-
# of Pans (Top)	-
# of Pans (Drawer)	-
Dividers	-
Trays	-

### **ELECTRICAL DATA**

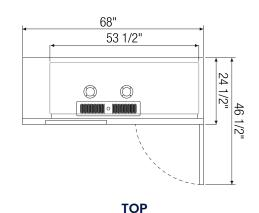
Voltage	115-60-1
Full Load Amperage	3.5A
Feed Wires w/ Ground	3
Cord Length	9ft
NEMA Plug Type	(i) NEMA 5-15P

### PLAN VIEW

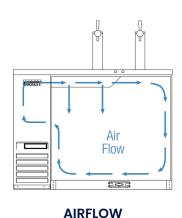




### **FRONT**



### SIDE



### **REFRIGERATION DATA**

Compressor	Side
Refrigerant	R-290
Compressor HP	1/4+
BTU/HR <sup>†</sup>	1926

### **KEY**

D Door L Lid H Half Doo FD Full Doo SD Solid Do GD Glass Do		l Ilf Door Il Door Iid Door	R REF F FRZ DUAL DR	Refrige Refrige Freezer Freezer REF/FRZ Drawer	1	
		Elevation	Right	Plan	3D	Back
KCI						

### **ACCESSORIES & OPTIONS**

OAD02-00

☐ ODA01-00 ☐ ODA02-00

ODA03-00

- □ AJL03-00 Interchangeable Leg for Caster (Optional)
   □ CASA3-01 3" Overall Height Caster Assembly (2) Front (2) Rear
- CASA5-01 5" Overall Height Caster Assembly (2) Front (2) Rear
- OAD01-00 2 Way Air Distributor
  - 3 Way Air Distributor
  - Single Faucet 304 Stainless Steel Draft Arm, NSF Certified
  - Dual Faucet 304 Stainless Steel Draft Arm, NSF Certified
  - Triple Faucet 304 Stainless Steel Draft Arm, NSF Certified