

Long Beach, CA 90808 Tel. 310-900-1000 Fax. 310-900-1077 www.turboairinc.com

Project:		
Model #:		
Item #:		
Available W/H:		Qty:
Approval:		
AIA#:	SIS #:	
CSI Section 11400		

Curved Glass Bakery Cases

Display Cases Bakery Cases - Dry Cases

Model: TCGB-48DR-W(B)





TCGB-48DR-B

___ FEATURES & BENEFITS =__

- Attractive, elegant, glass sided Euro design Curved tempered front glass and minimal frame provide full product visibility to optimize display effects. Its elegant contemporary euro design will not only enhance any store atmosphere but also will keep product presentation at its best and most beautiful.
- High-density polyurethane insulation The entire cabinet structure is foamed-in-place using high density, CFC free polyurethane insulation.
- Low-E coated double pane glass is tempered for safety

- Heavy duty, white PE coated wire shelves
- Cantilever wired shelves adjustable up and down, tilted
- LED interior lighting under each shelf
- Stainless steel floor and airflow grille
- Sliding rear doors for product loading & unloading



Model	CU./FT.	# of Shelves	НР	AMPS	Crated Weight (lbs.)	L x D x H* (inches)
TCGB-48DR-W(B)	15.6	2	-	0.6	551	481/2 x 341/4 x 497/8

Ver 20210628 Printed in U.S.A.

Curved Glass Bakery Cases

Model: TCGB-48DR-W(B)

ELECTRICAL DATA			
Voltage	115/60/1		
Plug Type	NEMA 5-15P		
Full Load Amperes	0.6		
Compressor HP	-		
Cord Length (ft.)	47/8		
Refrigerant	N/A		
DIMENSIONAL DATA			
Net Capacity (cu. ft.)	15.6		
Ext. Length Overall (in.)	481/2 (1232mm)		
Ext. Depth Overall (in.)	341/4 (869mm)		
Ext. Height Overall (in.)*	497/8 (1267mm)		
Int. Length Overall (in.)	451/4 (1150mm)		
Int. Depth Overall (in.)	221/4 (566mm)		
Int. Height Overall (in.)	253/8 (646mm)		
Shelf Size (L x D) (in.)	443/8 x 167/8		
	443/8 x 187/8		
# of Shelves	2		
Net Weight (lbs.)	373		
Gross Weight (lbs.)	551		

Design and specifications subject to change without notice.

Actual shipping weight may differ due to extra packing materials for product protection.

*Height does not include 5/8" for bolt height.

■ WARRANTY: 2 Years Parts and Labor Warranty

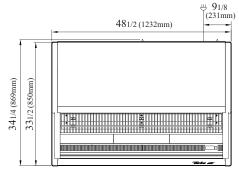
STANDARD FEATURES

- Bolt height adjustable up to 2-3/4"
- · White and black color come standard

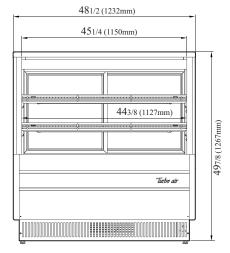
OPTIONAL ACCESSORIES

- 1.6" caster: CAS16WBT00 (non-brake)
- 4" caster, 1/2" diameter & 13 TPI: G8F6500101 (non-brake), G8F6500201 (w/ brake)
- 6" leveling seismic leg (½", 13 TPI): 30221M0700

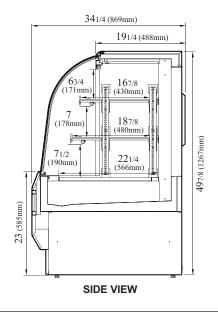
PLAN VIEW (unit: inch)



TOP VIEW



FRONT VIEW



Ver.20210628



■ **Turbo Air**: 800-627-0032 ■ **GK**: 800-500-3519

■ Warranty: 800-381-7770 ■ AC: 888-900-1002









