

STAINLESS STEEL

PASS-THRU SHELVES



Item #:	Qty #:
Model #:	
Project #:	





CANTILEVER BRACKET



"L" BRACKET

18" WIDE	24" WIDE	Length
PA-18-48*	PA-24-48**	48"
PA-18-60*	PA-24-60**	60"
PA-18-72*	PA-24-72**	72"
PA-18-84*	PA-24-84**	84"
PA-18-96*	PA-24-96**	96"
PA-18-108*	PA-24-108*	108"
PA-18-120*	PA-24-120**	120"
PA-18-132*	PA-24-132**	132"
PA-18-144*	PA-24-144**	144"

^{*}L Brackets (2) included with 18" wide shelves.

FEATURES:

New Hat Channel design allows shelf to be freely positioned Includes Wall Mounting Brackets for Securing Shelf to Desired Position Furnished with 1-1/2" sanitary roll down along length at front and rear. Ends are square with 1-1/2" turn down at wall dimension.

CONSTRUCTION:

All TIG welded. Exposed welded areas polished to match adjacent surface.

MATERIAL:

Heavy Gauge Stainless Steel Shelf and Brackets.

Heavy Gauge Galvanized Hat Channel.



Customer Service Available To Assist You 1-800-645-3166 8:30 am - 8:00 pm E.S.T.

Email Orders To: customer@advancetabco.com. For Smart Fabrication™ Quotes, Email To: smartfab@advancetabco.com or Fax To: 631-586-2933

NEW YORK Fax: (631) 242-6900 **GEORGIA** Fax: (770) 775-5625

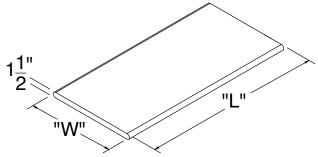
TEXAS Fax: (972) 932-4795

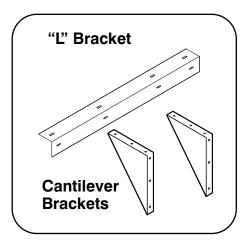
NEVADA

Fax: (775) 972-1578

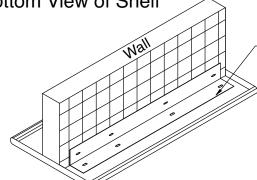
^{**} Cantilever Brackets included with 24" wide shelves.







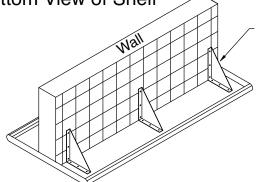
Bottom View of Shelf



3" x 4" L shape Mounting Bracket Supplied with 18" Shelf

"L" Bracket Detail





Cantilever Bracket Detail

5" x 7" Cantilever Mounting Bracket Supplied with 24" Shelf

