

HAND SINK PARTS, ACCESSORIES & MODIFICATIONS

Item #:	
Project #:	

FAUCE	TS & REP	LACEMENT PARTS	 7-PS-15B	Two Welded 12" High Side Splashes For Units with 10"x14"
QTY.				Bowl and Deck Mounted Faucet
	K-00	Repair Kit for K-50, K-52 and K-59 Faucets	 7-PS-15C	Two Welded 12" High Side Splashes For Units with 16"x14"
	K-01	Bonnet for Pedal Valve/Knee Valve (K-103 & 104,	 7-PS-15D	Two Welded 12" High Side Splashes For 7-PS-25,
		7-PS-32 & 7-PS-39 replacement)		7-PS-26
	K-08	.5 GPM Low-Flow Aerator	 7-PS-15E	Two Welded 12" High Side Splashes For 16"x20" Bowls
	K-12	Deck Mounted Soap Dispenser	 7-PS-16	Welded 7-3/4" High Side Splash For Units with 10"x14" Bowl
	K-13	Stainless Steel Wall Mounted Soap Dispenser		and Splash Mounted Faucet
	K-22	Deck Mounted Faucet	 7-PS-16A	Welded 7-3/4" High Side Splash For Units with
	K-47	Drinking Bubbler		9"x9" Bowls
	K-52	Gooseneck - Deck Mounted - Extra Heavy Duty	 7-PS-16B	Welded 7-3/4" High Side Splash For Units with
	K-59	Splash Mounted Gooseneck Faucet - 4" O.C.		10"x14" Bowl and Deck Mounted Faucet
	K-69	Splash Mounted Gooseneck Faucet - 4" O.C.	 7-PS-16C	Welded 7-3/4" High Side Splash For Units with 16"x14" Bowls
		(extra heavy duty)	 7-PS-16D	Welded 7-3/4" High Side Splash For 7-PS-25, 7-PS-26
	K-121	Gooseneck Faucet	 7-PS-17	Two Welded 7-3/4" High Welded Side Splashes For Units with
	K-123	6" Extended Style Swing Spout Splash Mount Faucet		10"x14" Bowl and Splash Mounted Faucet
	K-124	6" Extended Style Swing Spout Deck Mount Faucet	7-PS-17A	Two Welded 7-3/4" High Side Splashes For Units with 9"x9"
	K-175	Splash Mounted Hands Free Electronic Faucet		Bowls
		(AC/DC Operated)	7-PS-17B	Two Welded 7-3/4" High Side Splashes For Units with 10"x14"
	K-180	Deck Mounted Hands Free Electronic Faucet		Bowl and Deck Mounted Faucet
		(AC/DC Operated)	7-PS-17C	Two Welded 7-3/4" High Side Splashes For Units with 16"x14"
	K-190	Metered Faucet		Bowls
	K-208	6" Extended Style Swing Spout Deck Mount Faucet with Wrist	7-PS-17D	Two Welded 7-3/4" High Side Splashes For 7-PS-25,
		Handles		7-PS-26
	K-316	Replacement Wrist Handle Faucet for Splash	7-PS-24	Tubular Wall Supports
		Mounted Handsinks	7-PS-27	Bolted 7-3/4" High Side Splash For Units with 10"x14" Bowl and
	K-316-LU	Wrist Handles Only for Splash Mount	• = .	Splash Mounted Faucet
	K-320-LU	Wrist Handles Only for Deck Mount	7-PS-27A	Bolted 7-3/4" High Side Splash For Units with
	K-400	Hands-Free Wand	 7102/A	9"x9" Bowls
ACCES		MODIFICATIONS	7-PS-27B	Bolted 7-3/4" High Side Splash For Units with 10"x14" Bowl and
QTY.	,00111E0 0	a mobility in the control of the con	 710275	Deck Mounted Faucet
<u> </u>	K-26	Lever Operated Drain with Overflow & P-Trap	7-PS-27C	Bolted 7-3/4" High Side Splash For Units with 16"x14" Bowls
	K-20 K-103	Foot Pedal Valve Replacement	 7-PS-27D	Bolted 7-3/4" High Side Splashes For 7-PS-25, 7-PS-26
	K-103		 7-PS-27E	
	K-104 K-170	Knee Valve Replacement	 7-PS-27E 7-PS-29	Bolted 7-3/4" High Side Splashes For 16"x20" Bowls
	K-170 K-310	Eye Wash Attachment Strainer Backet With Metal Boot	 1-1-3-23	Added Trash Receptacle (To Pedestal Base Models
	K-316-LU	Strainer Basket With Metal Post	7-PS-31	7-PS-33 or 7-PS-37)
		Wrist Handles Only For Splash Mounted Faucets	 1-1-3-31	Skirt Assembly For Support For 10" x 14" Bowls with Splash
	K-320-LU	Wrist Handles Only For Deck Mounted Faucets		Mounted Faucets
	K-410	Strainer Plate For 7-PS-50 Drain	7 00 04 4	(Clearance Height: Front - 5-1/4", Back - 7-1/2")
	7-PS-10	P-Trap Chrome plated (1-1/2" IPS-17 gauge)	 7-PS-31A	Skirt Assembly For Support For 9" x 9" Bowls (Clearance
	7-PS-11	Welded 12" High Side Splash For Units with 10"x14" Bowl and	7 DO 04 D	Height: Front - 5-1/4", Back - 7-1/2")
		Splash Mounted Faucet	 7-PS-31B	Skirt Assembly For Support For 10" x 14" Bowls with Deck
	7-PS-11A	Welded 12" High Side Splash For Units with		Mounted Faucets (Clearance Height: Front -
		9"x9" Bowls		5-1/4", Back - 7-1/2")
	7-PS-11B	Welded 12" High Side Splash For Units with	 7-PS-32	Knee Operated Valve Assembly
		10"x14" Bowl and Deck Mounted Faucet	 7-PS-33	Pedestal Base With Foot Valve
	7-PS-11C	Welded 12" High Side Splash For Units with	 7-PS-34	Towel & Soap Dispenser
		16"x14"	 7-PS-35	Paper Towel Dispenser - Wall Mounted
	7-PS-11D	Welded 12" High Side Splash For 7-PS-25, 7-PS-26	 7-PS-36	Side Mounting Wall Brackets For Added Strength
	7-PS-11E	Welded 12" High Side Splash For 16"x20" Bowl	 7-PS-37	Pedestal Base Only
	7-PS-12	Wall Mounted Soap Dispenser	 7-PS-37B	Pedestal Base For Deck Mounted Faucet
	7-PS-14	P-Trap Chrome plated (1-1/2" IPS-22 gauge)	 7-PS-38	Plastic Replacement Handles
	7-PS-15	Two Welded 12" High Welded Side Splashes For Units with	 7-PS-39	Foot Pedal Assembly with Floor Bracket
		10"x14" Bowl and Splash Mounted Faucet	 7-PS-92	Tankless Water Heater for edestal Base Hand Sinks
	7-PS-15A	Two Welded 12" High Side Splashes For Units with 9"x9" Bowls		
QTY.				



Customer Service Available To Assist You 1-800-645-3166 8:30 am - 8:00 pm E.S.T.

Email Orders To: customer@advancetabco.com. For Smart Fabrication™ Quotes, Email To: smartfab@advancetabco.com or Fax To: 631-586-2933

NEW YORK Fax: (631) 242-6900 **GEORGIA** Fax: (770) 775-5625

TEXAS

NEVADA

Fax: (972) 932-4795 Fax: (775) 972-1578

Side Splashes For Hand Sinks



Welded



Bolted

(Includes Holes. Hardware not included)

7-3/4" High Welded Side Splashes

ONE SIDE SPLASH	TWO SIDE SPLASHES		
MODEL #	MODEL #	DESCRIPTION	
7-PS-16	7-PS-17	Units with 10"x14" Bowl	
		and Splash Mounted Faucet	
7-PS-16A	7-PS-17A	Units with 9"x9" Bowls	
7-PS-16B	7-PS-17B	Units with 10"x14" Bowl and Deck Mounted Faucet	
7-PS-16C	7-PS-17C	Units with 16"x14" & 16"x20" Bowls	
7-PS-16D	7-PS-17D	7-PS-25, 7-PS-26, 7-PS-75	

12" High Welded Side Splashes

ONE SIDE SPLASH	TWO SIDE SPLASHES		
MODEL # 7-PS-1 1	MODEL # 7-PS-15	DESCRIPTION Units with 10"x14" Bowl and Splash Mounted Faucet	
7-PS-11A	7-PS-15A	Units with 9"x9" Bowls	
7-PS-11B	7-PS-15B	Units with 10"x14" Bowl and Deck Mounted Faucet	
7-PS-11C	7-PS-15C	7-PS-18, 7-PS-30, 7-PS-49	
7-PS-11D	7-PS-15D	7-PS-25, 7-PS-26, 7-PS-75	
7-PS-11F	7-PS-15F	Units with 16"x20" Bowl	

7-3/4" High Bolted Side Splashes ONE SIDE SPLASH

MODEL #	DESCRIPTION
7-PS-27	Units with 10"x14" Bowl
	and Splash Mounted Faucet
7-PS-27A	Units with 9"x9" Bowls
7-PS-27B	Units with 10"x14" Bowl
	and Deck Mounted Faucet
7-PS-27C	Units with 16"x14" & 16"x20" Bowls
7-PS-27D	7-PS-25, 7-PS-26, 7-PS-75
7-PS-27E	Units with 16"x20" Bowl

Pedestal Bases For use with 10" x 14" Hand Sink Bowls* (Sinks Not Included)



With Foot Valve

7-PS-33





Pedestal Base Only 7-PS-37

Add Trash Receptacle For 7-PS-33, 7-PS-37 or 7-PS-37B Only 7-PS-29

*Pedestal Base For 7-PS-20 and 7-PS-20-NF Hand Sinks 7-PS-37B

ADVANCE TABCO is constantly engaged in a program of improving our products. Therefore, we reserve the right to change specifications without prior notice. © ADVANCE TABCO, NOVEMBER 2012

HAND SINK ACCESSORIES

Instant Hot Water on Demand

This unit allows for hand sinks to be installed in remote areas with just a cold water supply and available 30 amp electric power.

There is no delay or wasted water while waiting for hot water to reach

Includes Heater & Plumbing Hardware

7-PS-92



Tubular Wall Supports



MODEL # DESCRIPTION 7-PS-24 Units with 10"x14" Bowl and Splash Mounted Faucet 7-PS-24B Units with 10"x14" Bowl and Deck Mounted Faucet

7-PS-24C Units with 16"x14" & 16"x20" Bowls

Side Mounting Wall Brackets For Added Strength



(includes 2 brackets (Add to price of sink)



Skirt Assembly For Support

7-PS-31

7-PS-31A

7-PS-31B

Fits Hand Sinks with 10" x 14" Bowl and Splash Mounted Faucets

Fits Hand Sinks with 9" x 9" **Bowl Only**

Fits Hand Sinks with 10" x 14" Bowl and Deck Mounted Faucets

Mirror Highlite Edge For Hand Sinks 7-PS-106



C-Fold Style Paper Towel & Soap Dispenser

Mounts On 17" Wide Hand Sinks Only

Towel Dispenser

Wall Mounted Paper

7-PS-34



7-PS-35



Removable Utility Tray for Side Splashes

- 8" x 3" x 2 5/16" Tray.
- Tray hem allows to hang from any standard side splash.
- · Perforated for water drainage. 7-PS-48





200 Heartland Boulevard, Edgewood, NY 11717-8380

HAND SINK ACCESSORIES

Standard Faucet conforms to NSF 61 Standard 9. An optional faucet upgrade is required for compliance to AB 1953 Standards.



Splash Mounted Faucet K-59 4" O.C.

Splash Mounted Hands Free Faucet



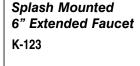
Deck Mounted Hands Free Faucet



Splash Mounted Gooseneck Spout



Deck Mounted Faucet K-22





Deck Mounted 6" Extended Faucet with Wrist Handles K-208



Replacement Wrist Handle Faucet for Splash Mounted Handsink Faucets





Wrist Handles Only

Metered Faucet

K-190

Hands-Free Wand

K-400 (Spout not included)



Foot Pedal Assembly

Knee Valve Replacement K-104









Foot Pedal Valve Replacement







Mount K-320-LU

Bonnet for

Knee Valve

(K-103 & K-104,

replacement)

K-01

7-PS-32 & 7-PS-39

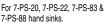
Pedal Valve/

For Splash

Mount

K-316-LU

For Deck



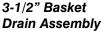






Chrome Plated P-Trap

Heavy Duty 7-PŚ-10 7-PS-14 1-1/2" IPS 1-1/2" IPS 17 Gauge 22 Gauge





Replacement Strainer Plate for 3-1/2" Drain K-410



Repair Kit for K-22,

K-50, K-52 and K-59

K-00

Replacement Drain For K-6 K-310



Replacement Lever Drain w/ overflow & P-trap



Punch For Single Hole Deck Mount Faucet (Faucet not included)

K-71




Punch For 8" O.C. **Faucet Holes**

K-70



Repair Kit can only be used on faucets purchased after 12/03

SOAP DISPENSERS Wall Mounted Soap



Deck Mounted Soap Dispenser

K-12



ADVANCE TABCO is constantly engaged in a program of improving our products. Therefore, we reserve the right to change specifications without prior notice.