

# DISHTABLE SHELVING (S)

# **SORTING SHELVES**

 Item #: \_\_\_\_\_\_ Qty #: \_\_\_\_\_

 Model #: \_\_\_\_\_\_

 Project #: \_\_\_\_\_\_

MODEL #

Racks

2

3

Wt

30 lbs.

40 lbs.

50 lbs.

22" 20 lbs.

42"

62"

82"





## TRADITIONAL DESIGN

## **FEATURES:**

A solid die formed wall mounted rack shelf with solid end brackets.

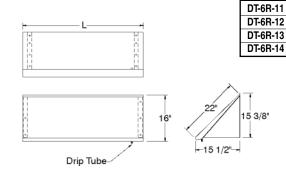
### **CONSTRUCTION:**

TIG-welded with exposed areas blended to a satin finish.

#### MATERIAL:

Brackets are 16 gauge type 300 series stainless steel.

Shelf is 16 gauge type 300 series stainless steel.



## **KD TUBULAR DESIGN**

## **FEATURES:**

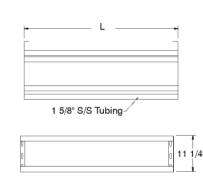
A dual purpose open tubular design wall mounted rack shelf with solid end brackets bolted in field. Unit completely knock down.

## **CONSTRUCTION:**

No welds. Unit is supplied with assembly hardware.

#### MATERIAI :

Brackets are 16 gauge type 300 series stainless steel. Tubing is 1 5/8" diameter stainless steel 18 gauge tubing. Stainless steel bolts (included).



# of Racks	L	Wt
1	22"	15 lbs.
2	42"	23 lbs.
3	62"	30 lbs.
4	82"	38 lbs.
	1 2	1 22" 2 42" 3 62"

11 1/4"



# Customer Service Available To Assist You 1-800-645-3166 8:30 am - 8:00 pm E.S.T.

Email Orders To: customer@advancetabco.com. For Smart Fabrication™ Quotes, Email To: smartfab@advancetabco.com or Fax To: 631-586-2933

**NEW YORK** Fax: (631) 242-6900 **GEORGIA** Fax: (770) 775-5625

**TEXAS** Fax: (972) 932-4795 **NEVADA** Fax: (775) 972-1578



# **DISHTABLE SHELVING**





## DOUBLE SIDED SLANT RACK SHELF

MODEL #	Qty.
DTA-79	



# TABLE MOUNTED TUBULAR RACK SHELF **DOUBLE SIDED DESIGN**

Mounts to backsplash and end roll of dishtable

## **FEATURES:**

A dual purpose double sided open tubular design table mounted rack shelf with solid ends.

#### **CONSTRUCTION:**

Factory assembled for ease of Installation.

Mounts to dishtable with stainless steel bolts (included).

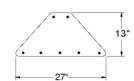
## **MATERIAL:**

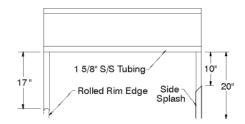
Side Plates are 14 gauge type 304 series stainless steel.

Tubing is 1 5/8" diameter 18 gauge type 300 stainless steel tubing.

# **DTA-79**

Minimum Length 48"





## 9' AND LONGER HAVE CENTER SUPPORT

Shelf shipped separated from table to reduce freight costs and chance of shipping damage.

## Stainless Steel Undershelves



#### **FEATURES:**

Stainless steel construction featuring the adjustable die cast leg clamp.

## **CONSTRUCTION:**

No welds. Shelf completely die formed.

## **MATERIAL:**

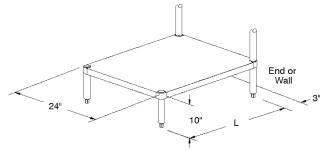
Stainless steel.

# **UNDERSHELVES**

MODEL #	L	Wt.
DTA-SS-18	18"	15 lbs.
DTA-SS-24	24"	18 lbs.
DTA-SS-30	30"	24 lbs.
DTA-SS-42	42"	33 lbs.
DTA-SS-54	54"	42 lbs.
DTA-SS-66	66"	50 lbs.
DTA-SS-78	78"	60 lbs.

# Shelving is Reversible (Left or Right)

Size Undershelf to be at least 6" shorter than dishtable.





ADVANCE TABCO is constantly engaged in a program of improving our products. Therefore, we reserve the right to change specifications without prior notice.