

# STAINLESS STEEL Bar Drink Rails

ltem #:	Qty #:	_
Model #:		
Project #:		

### **FEATURES:**

Type 300 Stainless Steel. 8" wide (Front to Back) x 3/4" deep. Perforated removable Grate allows for easy cleaning. 1" drain on right side. Designed to secure to underside of wood substrate.

### **MATERIAL:**


18 gauge, 300 stainless steel

#### **MECHANICAL:**


Installs with wood screws. 1/8" FPT drain

Model #	Size W x L	# of Grates	Approx. Weight	Approx. Cu. Ft.
DRKR-12	8" x 12"	1	10 lbs.	2
DRKR-18	8" x18"	1	15 lbs.	2
DRKR-24	8" x 24"	1	20 lbs.	2
DRKR-30	8" x 30"	1	25 lbs.	3
DRKR-36	8" x 36"	1	30 lbs.	3
DRKR-42	8" x 42"	2	35 lbs.	3
DRKR-48	8" x 48"	2	40 lbs.	3

# **Optional Drink Rail Corners**




90° Outside Corner



Model #	Degrees of Angle	Size W x L	Approx. Weight	Approx. Cu. Ft.	
Inside Corners for Drink Rails					
DRKC-90-IC	90°	8" x18"	3 lbs.	2	
Outside Corners for Drink Rails					
DRKC-90-OC	90°	8" x 30"	3 lbs.	2	

45° Inside Corner

45° Outside Corner



Model #	Degrees of Angle	Size W x L	Approx. Weight	Approx. Cu. Ft.		
Inside Corners for Drink Rails						
DRKC-45-IC	45°	8" x 8"	3 lbs.	2		
Outside Corners for Drink Rails						
DRKC-45-OC	45°	8" x 24"	3 lbs.	2		



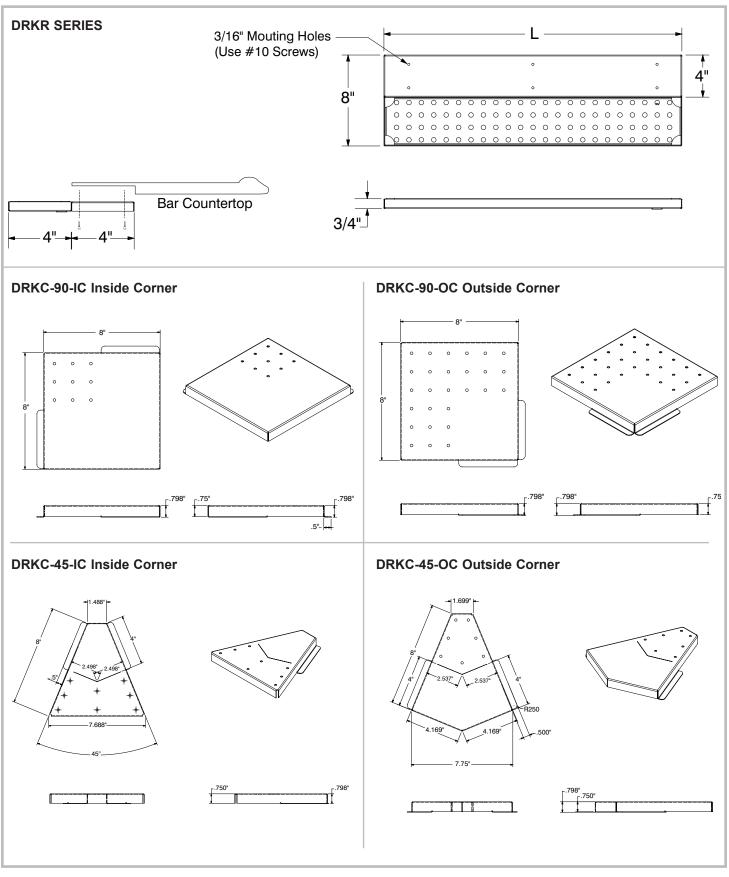
## Customer Service Available To Assist You 1-800-645-3166 8:30 am - 8:00 pm E.S.T.

For Orders & Customer Service: Email: customer@advancetabco.com or Fax: 631-242-6900 For Smart Fabrication™ Quotes: Email: smartfab@advancetabco.com or Fax: 631-586-2933

# **DIMENSIONS and SPECIFICATIONS**

TOL Overall: ± .500" Interior: ± .250"

ALL DIMENSIONS ARE TYPICAL





ADVANCE TABCO is constantly engaged in a program of improving our products. Therefore, we reserve the right to change specifications without prior notice.

© ADVANCE TABCO, OCTOBER 2016