NOW IN STOCK!

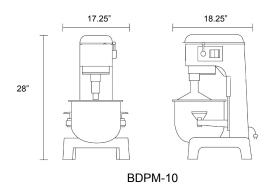
MIX IT ON A BIGGER SCALE with

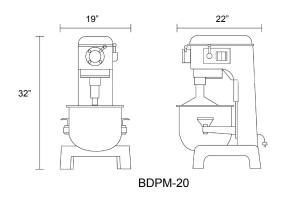


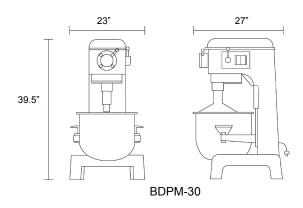
Model Number	BDPM-10	BDPM-20	BDPM-30	BDPM-60
Description	Planetary Mixer 10 Qt.	Planetary Mixer 20 Qt.	Planetary Mixer 30 Qt.	Planetary Mixer 60 Qt.
Volts	120V	120V	120V	220V
Wattage	600W	1100W	1800W	2200W
Amps	5	9	15	10
Horsepower	0.75 HP	1.5 HP	2.4 HP	3 HP
NEMA Plug	5-15P	5-15P	5-15P	Hardwired - 3 Phase
Speeds	Three	Three	Three	Three
RPMs	113/184/341	108/199/382	84/151/270	72/127/262
Hub Attachment	N/A	#12	#12	#12
Timer	N/A	0-60 minutes	0-60 minutes	0-60 minutes
Overall Dimensions (in)	17.25"W × 18.25 "D × 28 "H	19 "W \times 22"D \times 32"H	$23"W \times 27"D \times 39.5"H$	26 "W \times 30.3 "D \times 52 "H
Shipping Dimensions (in)	21.25"W × 19"D × 28"H	24.75"W × 22.25"D × 34.25"H	28"W × 25.25"D × 44.5"H	28.25"W × 33.5"D × 58.5"H
Net Weight (lbs)	125 lbs	205 lbs	345 lbs	661 lbs
Gross Weight (lbs)	157 lbs	250 lbs	394 lbs	734 lbs

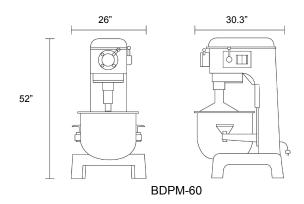
BLACK DIAMOND

Planetary Mixers by Admiral Craft









CONSTRUCTION

- · Heavy duty construction
- · Stainless steel wire safety guard around bowl
- Stainless steel bowl clamps hold mixing bowl securely in place
- · Rubber inserts on feet for stability

OPERATION

- · Powerful motors
- Direct drive 100% gear driven transmission for consistent mixing speed
- · Three fixed mixing speeds with easy shift
- · Push button On/Off Switch
- 60 minute time on the BDPM-20, BDPM-30 & BDPM-60 models

ATTACHMENTS

- · Includes wire whisk, dough hook and flat beater
- · Stainless steel mixing bowl
- · BDPM-20, BDPM-30 & BDPM-60 feature a #12 hub for meat grinding attachments

CERTIFICATIONS

· ETL Listed and ETL Sanitation