

FEDERAL INDUSTRIES

A Standex Company 215 Federal Avenue Belleville, WI 53508-9201

Phone: 800-356-4206 Fax: 608-424-3234 Email: geninfo@federalind.com

| Project Name: | AIA# |
|---------------|------|
| ltem #: | |
| Model #: Qty: | SIS# |
| Approval: | |

HIGH VOLUME REFRIGERATED BAKERY CASE

| MODEL | DIMENSIONS (Includes End Panels) |
|-----------|--|
| □ SGR3142 | 30.13 x 35.31 x 42 (in) |
| | 765 x 897 x 1067 (mm) |
| □ SGR3642 | 36.13 x 35.31 x 42 (in) |
| | 918 x 897 x 1067 (mm) |
| □ SGR5042 | 50.13 x 35.31 x 42 (in) |
| | 1273 x 897 x 1067 (mm) |
| □ SGR5942 | 59.13 x 35.31 x 42 (in) |
| | 1502 x 897 x 1067 (mm) |
| □ SGR7742 | 77.13 x 35.31 x 42 (in) |
| | 1959 x 897 x 1067 (mm) |

| barnas suesti I |
|-----------------|
| |
| |
| |
| |
| CCDE043 Cha |



SGR5042 Shown

SGR5948 Shown

Display more product and serve more customers with presentation and value in mind. Designed for continuous case line-ups without middle end glass.

OPTIONAL ACCESSORIES

- ☐ Special Base Finish
- ☐ Special Trim
- ☐ Glass Shelves
- □ Rear Wrapping Board
- ☐ Casters/Cord & Plug Included (Self-Contained Models Only)
- ☐ Remote Condensing Unit (EEV Included)
- □ Reflective Ends
- ☐ White or Mirrored Interior Ends with Laminated Exterior
- □ Reflective Rear Doors

- □ Legs
- □ Cord & Plug
- □ Top Cutting Board, White
- □ Package Shelf
- ☐ Light Below Package Shelf
- ☐ Black, Gold, or Chrome Wire Shelves
- ☐ Front Glass and Rear Door Locks
- ☐ Joining Kit for Continuous Line-ups

| MODEL | DIMENSIONS (Includes End Panels) |
|-----------|---|
| □ SGR3148 | 30.13 x 35.31 x 48 (in) |
| | 765 x 897 x 1219 (mm) |
| □ SGR3648 | 36.13 x 35.31 x 48 (in) |
| | 918 x 897 x 1219 (mm) |
| □ SGR5048 | 50.13 x 35.31 x 48 (in) |
| | 1273 x 897 x 1219 (mm) |
| □ SGR5948 | 59.13 x 35.31 x 48 (in) |
| | 1502 x 897 x 1219 (mm) |
| □ SGR7748 | 77.13 x 35.31 x 48 (in) |
| | 1959 x 897 x 1219 (mm) |

STANDARD FEATURES

Model Features

- Tempered thermopane tilt-out front glass for easy cleaning. Front glass is sloped for high visual product display.
- Tempered thermopane glass top, ends, and doors.
- Removable sliding rear doors, shelf lights, shelf supports, and shelves.
- 31" has a swing door, hinged right or left.
- Steel base construction with a choice of six standard laminates on base. Other finishes optional.
- Removable, scratch-resistant, rustproof white display deck.
- Easily accessible light switch and adjustable temperature control.
- Average case temperature of 38° to 40° F is maintained.
- Rear access to the refrigeration system for quick and easy service.
- Designed for continuous line-ups.
- Black trim. Others optional
- Adjustable Leg Levelers

Refrigeration

- Condensate evaporator provided for a totally selfcontained system.
- Oversized coil and low-velocity fan system maintains high humidity and product freshness.
- Easy clean, rustproof insulated evaporator coil compartment.
- · Condenser air filter on self-contained units.
- Thermometer.
- R513a Refrigerant (R449a in Remote Applications

Shelving

 Adjustable white wire shelves. Shelves are adjustable up and down and can also be tilted in three positions. 48" models have three tiers of shelves; 42" models have two tiers of shelves.

Lighting

• LED top light and shelf lights.

Agency Approvals

- UL Safety and UL Sanitation listed
- DOE 2017 Compliant

Note: Information is subject to change at any time. Visit www.federalind.com for the most current specs.





AIA#

HIGH VOLUME REFRIGERATED BAKERY CASE

SIS#

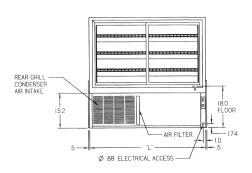
Product Specifications

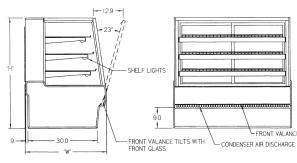
Intended Environment: Type I - Designed to operate in maximum ambient conditions of 75°F (24°C) and 55% relative humidity unless noted otherwise in system information below.

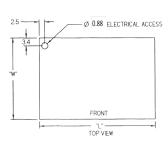
| Zone | Intended Product To Be Displayed | Avg Prod Temp °F/°C | | |
|------|----------------------------------|---------------------|--|--|
| All | Packaged Refrigerated Products | 38°F / (3.3°C) | | |

DIMENSION: xx"/(mm)

DIMENSION TOLERANCE +/- 0.25 (6.4)







| MODEL | DIMENSIONS | | | SHIPPING WHT | | CAPACITY | SELF-CONTAINED | REMOTE | NEMA PLUG | | |
|----------|------------|-------|------|--------------|---------|----------------|------------------------------|-----------------------------------|--------------------|------------|------|
| | L | D | H1 | UNITS | LBS | KILO | KILO (BAKERY PAN) | 120/60/1 Permanently Connected | 120/60/1 | NEIWA FEOG | |
| SGR3142 | 31.13 | 35.31 | 42 | in. | 460 | 207 | 3 (18"X 26") & 3 (9" X 26") | 1/3 HP - 8.0 AMPS | 2.1 AMPS | 5-15p | |
| | 791 | 897 | 1067 | mm. | | | | | | | |
| SGR3148 | 31.13 | 35.31 | 48 | in. | 500 | 227 | 4 (18" X 26") & 4 (9" X 26") | 1/3 HP - 8.0 AMPS | 2.1 AMPS | 5-15p | |
| | 791 | 897 | 1219 | mm. | | | | | | | |
| SGR3642 | 36.13 | 35.31 | 42 | in. | 470 | 213 | 3 (18"X 26") & 3 (9" X 26") | 1/3 HP - 9.0 AMPS | 2.3 AMPS | 5-15p | |
| | 918 | 897 | 1067 | mm. | 470 | | | | | | |
| SGR3648 | 36.13 | 35.31 | 48 | in. | 510 | 231 | 4 (18" X 26") & 4 (9" X 26") | 1/3 HP - 8.0 AMPS | 2.3 AMPS | 5-15p | |
| 301/3048 | 918 | 897 | 1219 | mm. | | | | | | | |
| SGR5042 | 50.13 | 35.31 | 42 | in. | 615 | 279 | 6 (18" X 26") & 3 (9" X 26") | 1/2 HP - 10.5 AMPS | 2.3 AMPS | 5-15p | |
| | 1273 | 897 | 1067 | mm. | | | | | | | |
| SGR5048 | 50.13 | 35.31 | 48 | in. | 690 | 690 313 | 8 (18" X 26") & 4 (9" X 26") | 1/2 HP - 10.5 AMPS | 2.3 AMPS | 5-15p | |
| SGR5048 | 1273 | 897 | 1219 | mm. | | | | | | | |
| SGR5942 | 59.13 | 35.31 | 42 | in. | 730 | 331 | 9 (18" X 26") | 1/2 HP - 11.6 AMPS | 2.5 AMPS | 5-15p | |
| | 1502 | 897 | 1067 | mm. | | | | | | | |
| SGR5948 | 59.13 | 35.31 | 48 | in. | 765 | 765 247 | 347 | 12 (10" V 2C") | 4/2 U.D. 44 CAMADO | 2.5 AMPS | F 45 |
| 3GK5948 | 1502 | 897 | 1219 | mm. | | 347 | 12 (18" X 26") | 1/2 HP - 11.6 AMPS | Z.5 AIVIPS | 5-15p | |
| SGR7742 | 77.13 | 35.31 | 42 | in. | 890 404 | 000 404 | 12 (10 V 26) | 2/4110 44.2 4445.2 | 3.3 AMPS | 5.00 | |
| | 1959 | 897 | 1067 | mm. | | 12 (18" X 26") | 3/4 HP - 14.2 AMPS | J.J AIVIF3 | 5-20p | | |
| SGR7748 | 77.13 | 35.31 | 48 | in. | 930 422 | 422 | 16 (18" X 26") | 3/4 HP - 14.2 AMPS | 3.3 AMPS | 5-20p | |
| | 1959 | 897 | 1219 | mm. | | 422 | | | | | |

- If a GFCI circuit is required, a GFCI Breaker MUST be used instead of GFCI receptacle.
- Refrigerated cases are designed to operate in a maximum of 75°F (24°C) ambient and 55% relative humidity.
- Due to continuing engineering improvements, specifications are subject to change without notice.









Phone: 800-356-4206 Fax: 608-424-3234

Email: Geninfo@Federalind.com **Website:** Federalind.com