MODELS: SM CPF

# HONON.

## **BREAD SLICERS**



### CPF SERIES BREAD SLICER

#### **DESCRIPTION**

Doyon's CPF Series are the most effective bread slicer on today's market. Slice up to 100 loaves per hour. It comes with a standard packing shelf and crumb drawer. Push the handle, put your bread and release the handle, slicer blades automatically start, breads are pushed through with a safety loaf pusher that passes each loaf completely through the slicer blades. The motor stops automatically when the loaf is sliced.

#### FEATURES, BENEFITS & WARRANTY

Slices thickness:

Bread maximum length 17 5/16" (440mm)

- CPF412: 1/2" (12mm) - CPF416: 5/8" (16mm)

- **CPF418**: 3/4" (19mm)

- CPF422: 7/8" (22mm)

Bread maximum length 20 1/2" (520mm)

- CPF512: 1/2" (12mm) - CPF516: 5/8" (16mm)

- CPF518: 3/4" (18mm)

- Floor model
- Crumb drawer is included
- Includes device for bagging breads
- Capacity of up to 100 loaves per hour
- 4 casters (2 with locks)
- Motor only operates while cutting and automatically stops after bread has been cut
- · Mechanically assisted infeed
- Progressive traction level
- •Two years parts and one year labor warranty



## SM SERIES BREAD SLICER

#### **DESCRIPTION**

The Doyon SM Series bread slicer is simply your best buy for slicing up to 240 loaves per hour and saving space. It comes with a standard packing shelf on top and a loaf pusher. Loaves are fed through the slicer by a weight assisted gravity chute.

#### FEATURES, BENEFITS & WARRANTY

- •Tabletop model
- Includes device for bagging breads
- Crumb tray included
- Capacity of up to 240 loaves per hour
- 22" (559mm) long gravity infeed chute)
- Slices thickness:
  - **SM302**: 5/8" (16mm)
  - SM302A: 3/4" (19mm)
  - SM302B: 1/2" (13mm)
  - SM302C: 1" (25mm)
- •Two year parts and one year labor limited warranty

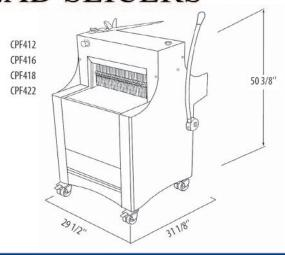


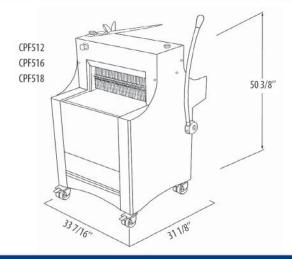
- Additional bread pusher (PPTMT)
- Stainless steel table on casters (SM302T)





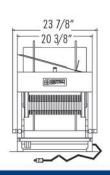
## **BREAD SLICERS**

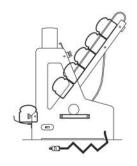


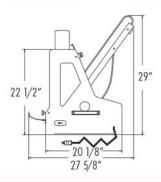


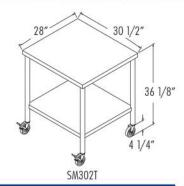
#### **CPF SPECIFICATIONS**

Model	Crated Weight Ib (kg)	Dimensions			Slices	Bread max	Bread max	Bread max	Mater	Electrical system				
		Witten	D (nee)	H(mm)	thickness (mm)	iength (ver)	width (nex)	height (rest)	HP	Volts	Amps	Phases	Hz	NEMA
CPF412	580 lb (263)	29 1/2" (750)	31 1/8" (790)	50 3/8" (1280)	1/2" (12)	17 5/16" (440)	12 3/16" (310)	6 5/16" (160)	2/3	120	6	1	60	5-15P
CPF416	580 lb (263)	29 1/2" (750)	31 1/8" (790)	50 3/8" (1280)	5/8" (16)	17 5/16" (440)	12 3/16" (310)	6 5/16" (160)	2/3	120	6	1	60	5-15P
CPF418	580 lb (263)	29 1/2" (750)	31 1/8" (790)	50 3/8" (1280)	3/4" (18)	17 5/16" (440)	12 3/16" (310)	6 5/16" (160)	2/3	120	6	1	60	5-15P
CPF422	580 lb (263)	29 1/2" (750)	31 1/8" (790)	50 3/8" (1280)	7/8" (22)	17 5/16" (440)	12 3/16" (310)	6 5/16" (160)	2/3	120	6	1	60	5-15P
CPF512	660 lb (300)	33 7/16" (850)	31 1/8" (790)	50 3/8" (1280)	1/2" (12)	20 1/2" (520)	12 3/16" (310)	6 5/16" (160)	2/3	120	6	1	60	5-15P
CPF516	660 lb (300)	33 7/16" (850)	31 1/8" (790)	50 3/8" (1280)	5/8" (16)	20 1/2" (520)	12 3/16" (310)	6 5/16" (160)	2/3	120	6	1	60	5-15P
CPF518	660 lb (300)	33 7/16" (850)	31 1/8" (790)	50 3/8" (1280)	3/4" (18)	20 1/2" (520)	12 3/16" (310)	6 5/16" (160)	2/3	120	6	1	60	5-15P









#### **SM SERIES SPECIFICATIONS**

Model	Crated Weight Ib (kg)	Dimensions			Slices	Bread max	Bread max	Motor	Electrical system				
		W (mm)	D (mm)	H (ere)	thickness (mm)	rength (max)	height (mm)	HP	Volts	Āmps	Phases	Hz	NEMA
SM302	200 lb (91)	23 7/8" (606)	27 5/8" (702)	29" (737)	5/8" (16)	15" (381)	5" (127)	1/4 HP	120	6	1	60	5-15P
SM302A	200lb (91)	23 7/8" (606)	27 5/8" (702)	29" (737)	3/4" (19)	15" (381)	5" (127)	1/4 HP	120	6	1	60	5-15P
SM302B	200Њ (91)	23 7/8" (606)	27 5/8" (702)	29" (737)	1/2" (13)	15" (381)	5" (127)	1/4 HP	120	6	1	60	5-15P
SM302C	200Њ (91)	23 7/8" (606)	27 5/8" (702)	29" (737)	1" (25)	15" (381)	5" (127)	1/4 HP	120	6	1	60	5-15P



\* Note: Not available in the province of Quebec.



USA Office 5600 13th Street Menominee, MI 49858 sales@nu-vu.com 1-800-338-9886 Toll Free 1-906-863-4401 Phone 1-906-863-5889 Fax www.nu-vu.com

Canada Office 1255 Rue Principale Linière, QC. G0M 1J0 sales@doyon.qc.ca 1-800-463-4273 Toll Free 1-418-685-3431 Phone 1-418-685-3948 Fax www.doyon.qc.ca