

ITEM NO:	
PROJECT:	
DATE:	

Refrigerated Service Case



□ GMDS4F	₹
□ GMDS5F	₹
□ GMDS6F	₹
□ GMDS8F	₹

Lengths include 1-1/8" end panels 51"L x 43"D x 51-5/8"H 62-7/8"L x 43"D x 51-5/8"H 75-3/8"L x 43"D x 51-5/8"H 99-3/4"L x 43"D x 51-5/8"H

STANDARD FEATURES

- Breeze w/EnergyWise s/c refrigeration
- Compressor air intake from rear and out front panel at toe kick. Front panel cannot be blocked.
- Condensate pan (self-contained refrig. only)
- Flat upper front panel
- Integrated average product temperature of 40°F or less
- LED 4000K top & shelf lights
- One year parts & labor; 5 year compressor warranty
- Solid shelf, lighted

Features	Standard	Options
EXTERIOR COLOR	□ Laminated (non-premium) Confirm pattern/grain direction	□ Laminated (premium) Confirm pattern/grain direction □ Painted (stock colors, specify RAL#) □ Stainless steel
INTERIOR COLOR	□ Black	□ Stainless steel
LOWER FRONT PANEL COLOR	□ Painted - Black	□ Stainless steel
REAR EXTERIOR	□ Stainless steel	□ Painted - Black □ Painted - White
TRIM COLOR	□ Black	□ Silver
BASE	□ Casters w/ levelers	□ 6"H legs (n/a w/ remote ref.)
END PANEL LEFT	□ Full end panel w/stainless mirrored interior	□ Cutaway w/ glass □ No end panel w/ synchronized defrost
END PANEL RIGHT	□ Full end panel w/stainless mirrored interior	□ Cutaway w/ glass □ No end panel w/ synchronized defrost
FRONT GLASS	□ Curved single pane, lift-up front glass w/o lock	□ Flat angled single pane, lift-up front glass w/o lock
UPPER REAR	□ Clear glass rear sliding doors w/o lock	□ Reflective glass rear sliding doors w/o lock
ELECTRICAL CONNECT	□ 6' Straight blade power cord (self-cont.)	□ 6' Locking power cord (self-cont.) □ Electrical leads (remote)
REFRIGERATION	□ Breeze w/EnergyWise s/c refrigeration	 □ NOTE: Remote only available w/rail base w/shims. N/A w/ levelers, casters or legs. □ Note: Remote doesn't incl Conds unit. Floor drain reqd. □ Remote w/thermostat, solenoid & TXV
MISCELLANEOUS		□ Front glass lock □ Rear door lock □ Scale stand w/receptacle (requires separate circuit) □ Second year parts & labor warranty (excludes compressor)
ACCESSORIES		□ 2"H Full depth display risers (n/a w/shelf) □ Angled display steps (n/a w/shelf) □ Clean Sweep® coil cleaner (n/a w/remote) □ Price tag molding (matches interior color) □ Rear wrapping board, white Sanalite®



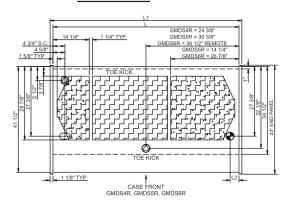


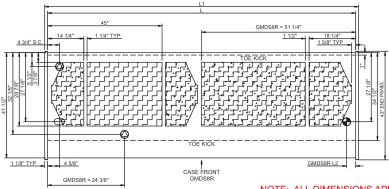
Intended Environment: Type I - Designed to operate in ambient conditions of 75°F with 55% relative humidity unless noted otherwise in system information below.

Intended Product To Be Displayed Zone Unpackaged refrigerated products

Warmest Avg Prod Temp ° F

PLAN VIEW



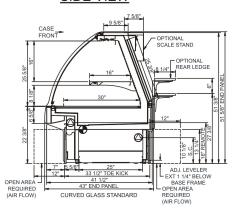


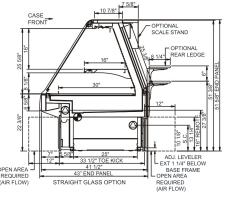
ELECTRICAL JUNCTION BOX (SUPPLIED WITH 6" LEADS OR POWER CORD).

NOTE: ALL DIMENSIONS APPROXIMATE

REFRIGERATION LINE CONNECTION. REMOTE FLOOR SINK & UTILITIES

SIDE VIEW





SELF-CONTAINED CASE SERVICE ACCESS AREA DRY CASE SERVICE ACCESS AREA.

LOCATION OF DRAIN TUBE FOR REMOTE REF. ONLY (SUPPLIED WITH 3,4" OR 11/2" PVC TUBE).			TILITIES	•	DRY CASE SERVICE ACCESS AREA.											
					Mode	l Technic	al Sp	ecific	cations							
Model	L"	L1"	L2"	System	Circuit Volts		Phs	Freq	Amps	Watts	Wires	NEMA Plug	SST	Conv. Rack BTUH	Para. Rack BTUH	Est Wt
GMDS4R	48.75	51.00	3.50	Remote(Type I)	Circuit #1	110-120	1	60	2.27	234	2+G	Leads Multiple	20.00	1296	1200	950
				Remote(Type I)	Circuit #1	110-120	1	60	2.27	234	2+G	Leads Multiple	20.00	1296	1200	1
				Self-Contained	Circuit #1	110-120	1	60	10.22	779	2+G	5-15P or L5-15P	N/A	N/A	N/A	1
GMDS5R	60.63	62.88	3.50	Remote(Type I)	Circuit #1	110-120	1	60	2.98	288	2+G	Leads Multiple	20.00	1728	1600	1,000
				Remote(Type I)	Circuit #1	110-120	1	60	2.98	288	2+G	Leads Multiple	20.00	1728	1600	l
				Self-Contained	Circuit #1	110-120	1	60	12.00	1,031	2+G	5-15P or L5-15P	N/A	N/A	N/A	1
GMDS6R	73.13	75.38	3.50	Remote(Type I)	Circuit #1	110-120	1	60	3.35	338	2+G	Leads Multiple	20.00	2030	1880	1,300
				Remote(Type I)	Circuit #1	110-120	1	60	3.35	338	2+G	Leads Multiple	-	2030	1880	l
				Self-Contained	Circuit #1	110-120	1	60	14.82	1,071	2+G	5-20P or L5-20P	N/A	N/A	N/A	l
GMDS8R	97.50	99.75	9.00	Remote(Type I)	Circuit #1	110-120	1	60	3.84	408	2+G	Leads Multiple	20.00	2722	2520	1,600
				Remote(Type I)	Circuit #1	110-120	1	60	3.84	408	2+G	Leads Multiple	20.00	2722	2520	i
				Self-Contained	Circuit #1	110-120	1	60	16.00	1,360	2+G	5-20P or L5-20P	N/A	N/A	N/A	i '

*** Does not include electric defrost on freezer models.

Regulato	orv Ani	provals:

All Models Accordance with AHRI Std 1200

ETL Listed to UL 471

ETL Listed to CAN/CSA 22.2 No. 120

ETL Sanitation to NSF 7







Important Notes:

- 1) ELECTRICAL NOTE: If GFCI is required, a GFCI breaker MUST be used in lieu of a GFCI receptacle
- 2) 45" minimum door entry clearance required (without shipping skid).
- 3) Units are supplied with levelers. They must be adjusted during installation to ensure the unit is level and plumb. Dimensions reflect levelers extended 1 1/4"

MARNING: This product can expose you to chemicals, including Urethane (Ethyl Carbamate), which are known to the State of California to cause cancer and birth defects or other reproductive harm. For more information go to www.P65Warnings.ca.gov.